Appendix A1 LSAMP Annual Survey Data Collection Screens



Login to WebAMP

Welcome to WebAMP, the online data reporting system for the Louis Stokes Alliances for Minority Participation. WebAMP allows you to provide the National Science Foundation (NSF) with reliable annual data.

To log into WebAMP, enter your institution's unique username and password. Your username and password were sent to you in the mail or via email by NSF or your alliance's lead institution. Please email us if you have misplaced them. For additional help getting started, please consult the online help documentation. Once you have entered your user ID and password, click on **Login**.

Username	
Password	
	Login

The system is closed for maintenance each Wednesday from 5:30 p.m. to 7:30 p.m. Eastern time.

Inactivity Logout

After 45 minutes of inactivity, WebAMP will prompt you to reenter your username and password. Failure to do so will result in your session being timed ou and losing your unsaved data. After reentering your username and password, you can continue working from where you left off. For example, if you had clicked on **Save and Return to the Main Menu** just before the confirmation prompt, the system would save the data you had entered and take you to the main menu.

Login Problems

Click here for suggestions on how to resolve login problems.

Offline Data Entry

If you are using a slow Internet connection, you may want to consider submitting your data as a spreadsheet data file. This allows you to complete the majority of your work offline. Click on **Data Submission Alternatives** on the left side navigation menu on the Start screen to use this feature.

Program Description

NSF's mandate to ensure U.S. preeminence in the scientific and technical enterprise includes responsibility for the caliber, diversity, distribution, and literacy of the science, technology, engineering, and mathematics (STEM) workforce. Since the effectiveness of the STEM workforce is directly related to the ability of the U.S. science and technology to compete in a global economy, the Nation must provide an opportunity for talented students from all ethnic groups to prepare for and successfully pursue careers in STEM fields. For a myriad of circumstances, individuals from certain minority groups are not well served by our existing educational system and, therefore, are underrepresented in STEM at all levels. African Americans, Latinos, and American Indians are not as likely to pursue careers in STEM as individuals from other ethnic groups.

To address this concern, the Foundation initiated the Louis Stokes Alliances for Minority Participation (LSAMP) program in 1991. The LSAMP program is one of the National Science Foundation's flagship initiatives for helping the Nation meet its STEM workforce needs of the twenty-first century. This program is a multi-disciplinary, comprehensive, undergraduate program designed to increase substantially the quantity and quality of minority students receiving baccalaureate degrees in STEM disciplines, and subsequently, to increase the number of minority students entering graduate schools who obtain doctoral degrees in STEM fields supported by NSF. The LSAMP program is outcome oriented and requires the formation of coalitions among STEM leaders throughout academia, government, industry, and other organizations to better use their knowledge, resources, and capabilities in addressing LSAMP's goals.

NSF established six LSAMPs in 1991, five in 1992, four in 1993, five in 1994, five in 1995, two in 1996, and one in 1997. These alliances established partnerships with other universities, community colleges, national laboratories, government agencies, private companies, and other institutions to form broad networks that provide educational opportunities for minority undergraduate STEM students.

The LSAMP Program is intended to increase the quantity and quality of underrepresented minority students completing baccalaureate degrees and pursuing graduate degrees in the sciences and engineering. The goal can only be achieved by drawing on the knowledge, resources, and capabilities of a variety of organizations. LSAMP will support collaborations among majority and minority institutions (e.g., universities and both two- and four-year colleges), States, school districts, industry, STEM professional organizations, private foundations, and other Federal agencies in partnership with NSF. Participating institutions would be required to commit resources to the project during the period of NSF support and to demonstrate lasting changes in organizational structure that would permanently integrate program goals.

Privacy Notice

Information from this data collection system will be retained by the National Science Foundation, a federal agency, and will be an integral part of its Privacy Act System of Records in accordance with the Privacy Act of 1974 and maintained in the Education and Training System of Records 63 Fed. Reg. 264, 272 (January 5, 1998). These are confidential files accessible only to appropriate National Science Foundation (NSF) officials, their staffs, and their contractors responsible for monitoring, assessing, and evaluating NSF programs. Only data in highly aggregated form, or data explicitly requested as "for general use," will be made available to anyone outside of the National Science Foundation for research purposes. Data submitted will be used in accordance with criteria established by NSF for monitoring research and education grants, and in response to Public Law 99-383 and 42 USC 1885c. The Social Security number (SSN) will be maintained in accordance with the requirements of the Privacy Act of 1974. Submission of the SSN is voluntary. It is used for survey quality control, program evaluation, and for matching with other data sets maintained in the Education and Training System of Records 63 Fed. Reg. 264, 272 (January 5, 1998).

Public Burden

Submission of the requested information is voluntary. Failure to provide full and complete information, however, may reduce the possibility for continuing support through the award/project subject to this survey. Pursuant to 5 CFR 1320.5(b), an agency may not conduct or sponsor, and a person is not required to respond to an information collection unless it displays a valid OMB control number. The OMB control number for this collection is 3145-0136. The public reporting burden for this collection of information is estimated to average 180 hours per collaborative, including the time for reviewing instructions. Each Principal Investigators' average reporting burden is 36 hours; and each other personnel members' average reporting burden is 36 hours. Send comments regarding this burden estimate or any other aspect of this collection of information, including suggestions for reducing this burden, to Suzanne Plimpton, Reports Clearance Officer for OMB Collection 3145-0136 LSAMP Program, National Science

Foundation, 4201 Wilson Blvd., Suite 295, Arlington, VA 22230.



Freshman Agricultural Science Enrollment by Race and Gender

Please indicate the number of students in each race, ethnicity, gender, and enrollment category in your Freshman Agricultural Science class **as of Fall 2003**. Refer to the NSF STEM CIP Codes listing for academic fields to include on this screen. Refer to Federal Rules for Reporting Race & Ethnicity for help with these categories

When entering the data please note:

- Full-time and part-time/other students are reported in separate tables on this screen.
- Hispanic or Latino students are reported separately from non-Hispanic or Latino students in each full-time/part-time table.

this screen

- Totals are summed automatically and cannot be edited manually.
- Click "Quick Save" to save your work as you go. When you're done with this form scroll to the bottom and click "Save and Return to Enrollment Menu."

FULL-TIME Freshman Agricultural Science Students				
Not Hispanic or Latino	Male	Female	Gender Not Reported	Total (Read- Only)
Black or African American	0	0	0	0
Naive American	0	0	0	0
Alaska Native	0	0	0	0
Native Hawaiian or Other Pacific Islander	0	0	0	0

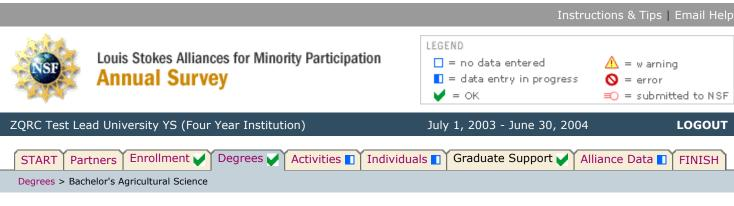
Asian	0	0	0	0
White	0	0	0	0
More Than One Race Reported: Students reporting a) two or more race categories and b) one or more of the reported categories includes: American Indian, Alaska Native, Black or African American, Native Hawaiian or Other Pacific Islander.	0	0	0	0
More Than One Race Reported: Students reporting a) both White and Asian, and b) no other categories in addition to White and Asian.	0	0	0	0
Race Not Reported or Unknown	0	0	0	0
Total Not Hispanic or Latino (Read-Only)	0	0	0	0
			_	Total
Hispanic or Latino	Male	Female	Gender Not Reported	(Read- Only)
Black or African American	0	0	0	0
Native American	0	0	0	0
Native American Alaska Native	0	0		
			0	0
Alaska Native	0	0	0	0
Alaska Native Native Hawaiian or Other Pacific Islander	0	0	0 0	0
Alaska Native Native Hawaiian or Other Pacific Islander Asian	0 0	0	0 0	0 0

Race Not Reported or Unknown	0	0	0	0
Total Hispanic or Latino (Read-Only)	0	0	0	0
Noither Ethnisity ner Dage Departed				
Neither Ethnicity nor Race Reported	Į0	0	0	U

Quick Save

PART-TIME Freshman Agricultur	al Scienc	e Studen	ts	
Not Hispanic or Latino	Male	Female	Gender Not Reported	Total (Read- Only)
Black or African American	0	0	0	0
Native American	0	0	0	0
Alaska Native	0	0	0	0
Native Hawaiian or Other Pacific Islander	0	0	0	0
Asian	0	0	0	0
White	0	0	0	0
More Than One Race Reported: Students reporting a) two or more race categories and b) one or more of the reported categories includes: American Indian, Alaska Native, Black or African American, Native Hawaiian or Other Pacific Islander.	0	0	0	0
More Than One Race Reported: Students reporting a) both White and Asian, and b) no other categories in addition to White and Asian.	0	0	0	0
Race Not Reported or Unknown	0	0	0	0

Total Not Hispanic or Latino (Read-Only)	0	0	0	0
Hispanic or Latino	Male	Female	Gender Not Reported	Total (Read- Only)
Black or African American	0	0	0	0
Native American	0	0	0	0
Alaska Native	0	0	0	0
Native Hawaiian or Other Pacific Islander	0	0	0	0
Asian	0	0	0	0
White	0	0	0	0
More Than One Race Reported: Students reporting a) two or more race categories and b) one or more of the reported categories includes: American Indian, Alaska Native, Black or African American, Native Hawaiian or Other Pacific Islander.	0	0	0	0
More Than One Race Reported: Students reporting a) both White and Asian, and b) no other categories in addition to White and Asian.	0	0	0	0
Race Not Reported or Unknown	0	0	0	0
Total Hispanic or Latino (Read-Only)	0	0	0	0
Neither Ethnicity nor Race Reported	0	0	0	0
Part Time Freshman Agricultural Science (Read Only)	0	0	0	0
Save and Return to Enrollment Menu	Cancel			



Bachelor's Agricultural Science Degree by Race and Gender

P Help on this screen

Please indicate the number of degrees in each race, ethnicity, and gender in your Bachelor's Agricultural Science degree **as of Fall 2003**. Refer to the NSF STEM CIP Codes listing for academic fields to include on this screen. Refer to Federal Rules for Reporting Race & Ethnicity for help with these categories

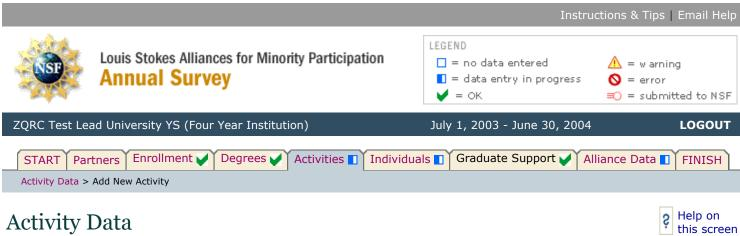
When entering the data please note:

- Hispanic or Latino students are reported separately from non-Hispanic or Latino students in each table.
- Totals are summed automatically and cannot be edited manually.
- Click "Quick Save" to save your work as you go. When you're done with this form scroll to the bottom and click "Save and Return to Degree Menu."

Total
Total (Read- Only)
0
0
0
0
0

White	0	0	0	0
More Than One Race Reported: Students reporting a) two or more race categories and b) one or more of the reported categories includes: American Indian, Alaska Native, Black or African American, Native Hawaiian or Other Pacific Islander.	0	0	0	0
More Than One Race Reported: Students reporting a) both White and Asian, and b) no other categories in addition to White and Asian.	0	0	0	0
Race Not Reported or Unknown	0	0	0	0
Total Not Hispanic or Latino (Read-Only)	0	0	6	0
ı				
Hispanic or Latino	Male	Female	Gender Not Reported	Total (Read- Only)
Black or African American	0	0	0	0
Native American	0	0	0	0
Alaska Nation	0			0
Alaska Native	U	0	0	U
Native Hawaiian or Other Pacific Islander	0	0	0	0
Native Hawaiian or Other Pacific Islander	0	0	0	0
Native Hawaiian or Other Pacific Islander Asian	0	0	0	0
Native Hawaiian or Other Pacific Islander Asian White More Than One Race Reported: Students reporting a) two or more race categories and b) one or more of the reported categories includes: American Indian, Alaska Native, Black or African American, Native Hawaiian	0 0	0 0	0 0	0
Native Hawaiian or Other Pacific Islander Asian White More Than One Race Reported: Students reporting a) two or more race categories and b) one or more of the reported categories includes: American Indian, Alaska Native, Black or African American, Native Hawaiian or Other Pacific Islander. More Than One Race Reported: Students reporting a) both White and Asian, and b) no	0 0	0 0	0 0	0 0

0	0		0		0	
0	0		0		0	
	0		0		0	
4						
Cancel						
	0 0 Cancel	0 0	0 0	0 0 0	0 0 0	0 0 0 0



Complete an activity information screens for each activity by academic year (Fall 2002, Spring 2003, and Summer 2003). Optional pick lists below enable reporting of up to three coordinators. Select target for participant data input.

Add New Activity

Activity Title:	
Target:	Select One
Time Period:	Select One
Coordinator:	Select One
Coordinator 2:	Optional
Coordinator 3:	Optional
Category:	Select One
Sub Category:	Select One 🔻
Field:	Select One <

Activity Description:

Ashivity Cools and Ohioshiyaa			
Activity Goals and Objectives:			
Activity Outcome:			
Save and Return to Activity Menu	Cancel		
Save and Return to Activity Menu	Caricer		

Save and Return to Activity Validation Menu

Neither Ethnicity nor Race Reported

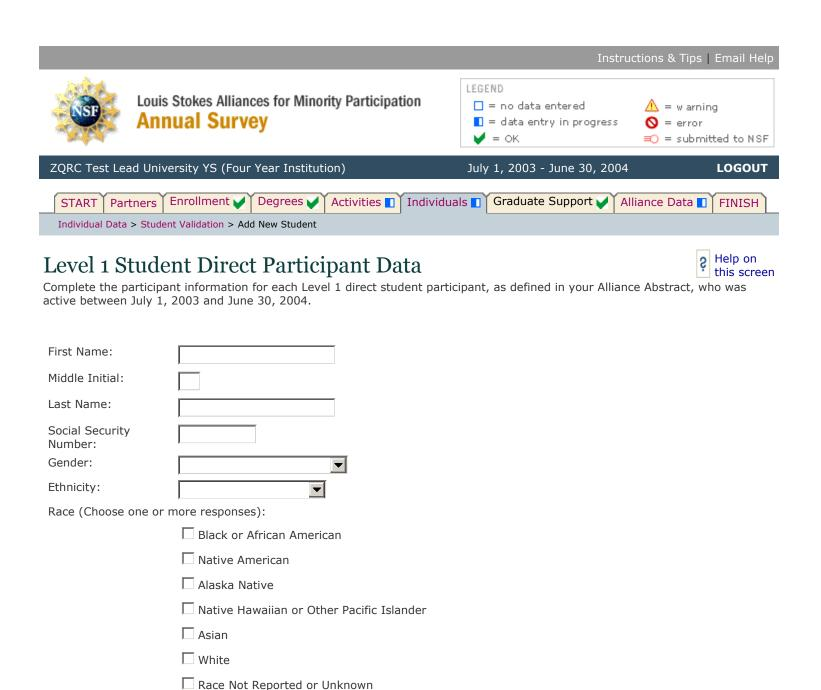
Total Students(Read Only)

Cancel

23

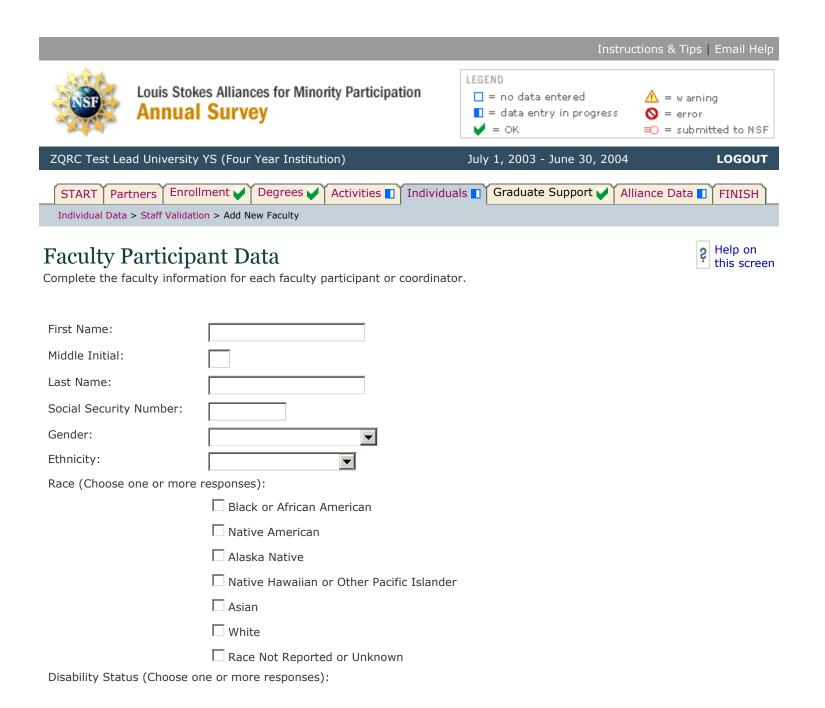
0

0



Disability Status (Choo	se one or more responses):
	\square Hearing Impairment
	☐ Visual Impairment
	\square Mobility/Orthopedic Impairment
	Other
	□ None
	□ Not Reported
Discipline:	<u></u>
Class:	V
GPA:	
Graduated this Year?:	
Mentor:	V
Academic Year Financial Support?:	
Summer Financial Support?:	
Below you'll find a list by your institution in S individual participated.	of ZQRC Test Lead University YS's activities, as reported section 3. Please check all activities in which this
Activity Participation: (check all that apply)	☐ America Reads
(check all that apply)	☐ Book Scholarship
	CAMP Academic Year Research Fellowship
	CAMP Summer Research Internship
	CAMP-ACE Mentee
	CAMP-ACE Mentor
	CAMP-MESA SUMMER SCIENCE FELLOWSHIP PROGRAM
	Community Volunteer II
	Conference Travel
	☐ Faculty Lectures

	Financial Aid Awareness Fair
	☐ Giving Back Through Volunteering
	☐ Joey
	☐ Limit test
	☐ Limit test
	☐ New Activity
	☐ New Activity 2
	☐ Softball game
	☐ Test
	☐ Test Title
	☐ Test-Joey
	ies reported by your partner institutions in Section 3. es in which this individual participated.
Partner Activity	ACTY 1 (ZQRC Test 4YR University YS)
Participation: (check all that apply)	☐ Art Appreciation (ZQRC Test 4YR University YS)
	☐ Test (ZQRC Test Community College YS)
Save Student Data	Cancel



	\square Hearing Impairment
	☐ Visual Impairment
	☐ Mobility/Orthopedic Impairment
	Other
	None
	☐ Not Reported
Discipline:	▼
Faculty Rank:	▼
Save Faculty Data	Cancel



Report the number of LSAMP students entering Graduate School who received direct support

Entering Graduate Students Who Reco	eived Dire	ct LSAMP	Support	
Not Hispanic or Latino	Male	Female	Gender Not Reported	Total (Read- Only)
Black or African American	0	0	0	0
Native American	0	0	0	0
Alaska Native	0	0	0	0
Native Hawaiian or Other Pacific Islander	0	0	0	0
Asian	0	0	0	0
White	0	0	0	0
More Than One Race Reported: Students reporting a) two or more race categories and b) one or more of the reported categories includes: American Indian, Alaska Native, Black or African American, Native Hawaiian or Other Pacific Islander.	0	0	0	0
More Than One Race Reported: Students reporting a) both White and Asian, and b) no	0	0	0	0

other categories in addition to White and Asian.				
Race Not Reported or Unknown	0	0	0	0
Total Not Hispanic or Latino (Read-Only)	0	0	0	0
Hispanic or Latino	Male	Female	Gender Not Reported	Total (Read- Only)
Black or African American	0	0	0	0
Native American	0	0	0	0
Alaska Native	0	0	0	0
Native Hawaiian or Other Pacific Islander	0	0	0	0
Asian	0	0	0	0
White	0	0	0	0
More Than One Race Reported: Students reporting a) two or more race categories and b) one or more of the reported categories includes: American Indian, Alaska Native, Black or African American, Native Hawaiian or Other Pacific Islander.	0	0	0	0
More Than One Race Reported: Students reporting a) both White and Asian, and b) no other categories in addition to White and Asian.	0	0	0	0
Race Not Reported or Unknown	0	0	0	0
Total Hispanic or Latino (Read-Only)	0	0	0	0
Neither Ethnicity nor Race Reported	0	0	0	0
Total (Read Only)	0	0	0	0

Cancel

OMB #3145-0136 LSAMP Program Expires (Insert New Month) 2011

Save and Return to Graduate Support Menu



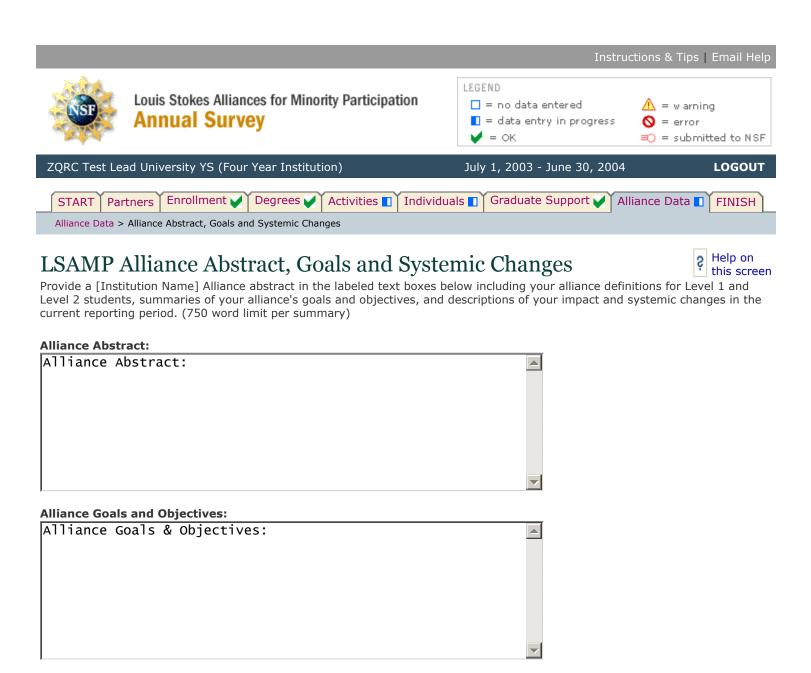
Report the number of LSAMP students entering Graduate School who did NOT receive direct support

Receive [Direct LSA	MP Support	
Male	Female	Gender Not Reported	Total (Read- Only)
0	0	0	0
0	0	0	0
0	0	0	0
0	0	0	0
0	0	0	0
0	0	0	0
0	0	0	0
	Male 0 0 0 0 0 0 0	Male Female 0 0 0 0 0 0 0 0 0 0 0 0	Male Female Reported 0 0 0 0 0 0 0 0 0 0 0 0 0 0 0 0 0 0

More Than One Race Reported: Students reporting a) both White and Asian, and b) no other categories in addition to White and Asian.	0	0	0	0
Race Not Reported or Unknown	0	0	0	0
Total Not Hispanic or Latino (Read-Only)	0	0	0	0
Hispanic or Latino	Male	Female	Gender Not Reported	Total (Read- Only)
Black or African American	0	0	0	0
Native American	0	0	0	0
Alaska Native	0	0	0	0
Native Hawaiian or Other Pacific Islander	0	0	0	0
Asian	0	0	0	0
White	0	0	0	0
More Than One Race Reported: Students reporting a) two or more race categories and b) one or more of the reported categories includes: American Indian, Alaska Native, Black or African American, Native Hawaiian or Other Pacific Islander.	0	0	0	0
More Than One Race Reported: Students reporting a) both White and Asian, and b) no other categories in addition to White and Asian.	0	0	0	0
Race Not Reported or Unknown	0	0	0	0
Total Hispanic or Latino (Read-Only)	0	0	0	0
Neither Ethnicity nor Race Reported	0	0	0	0
Total (Read Only)	0	0	0	0

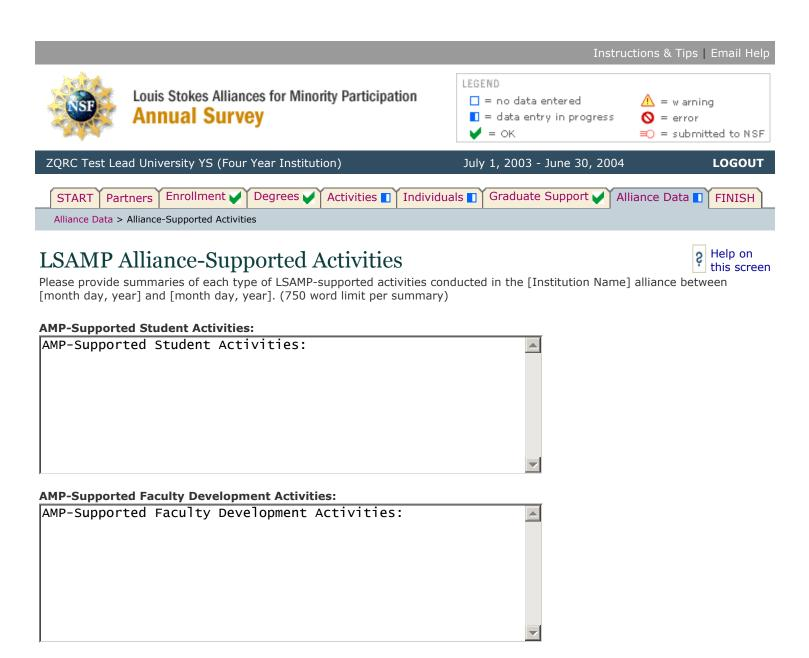
Save and Return to Graduate Support Menu

Cancel



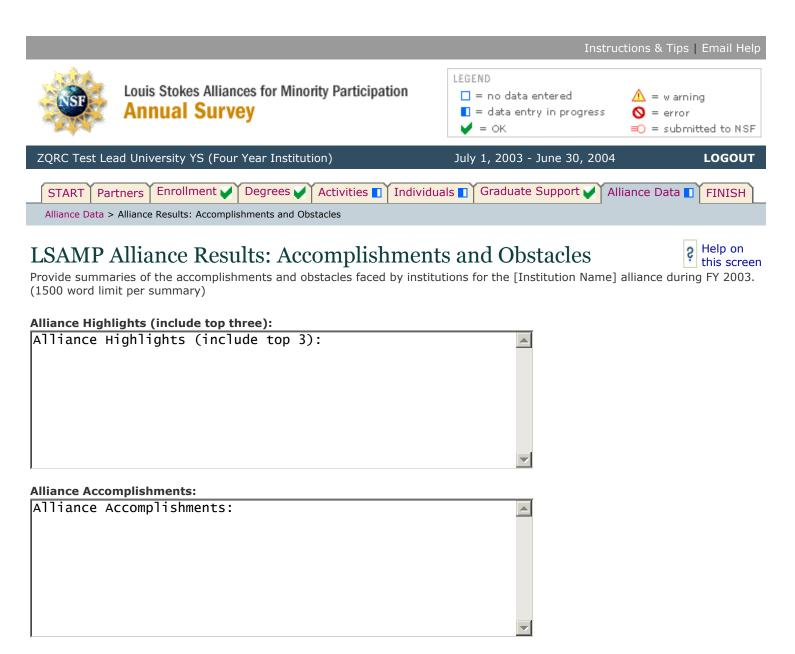
Impact and Systemic Changes:

Impact	&	Systemic	Changes:	
'		-	-	
Save		Cancel		



AMP-Supported Curriculum Development and Related Activities:

AMP-Supported Curriculum Development & Related Activities:	
AMP-Supported Summer Bridge and Related Outreach Activities:	
AMP-Supported Summer Bridge & Related Outreach Activities:	
	$\overline{\mathbf{v}}$
Other AMP-Supported Activities:	_
Other AMP-Supported Activities:	
Save Cancel	



Alliance Obstacles:

Alliance	Obstacles:	
		$\overline{}$
Save	Cancel	
		
II .		



Use this screen to report your alliance budget data for the targeted fiscal year. Enter your budget information in the white data entry cells. Totals will be calculated and displayed automatically.

Line Items	Count/Cost	Calendar	Academic	Summer		NSF	Matching	Auto Total
A. SENIOR PERSONNEL	Count	Person Months	Person Months	Person Months	Auto Total Months			
test	0	0	0	0	0	\$0	\$ 0	\$0
test2	0	0	0	0	0	\$0	\$ 0	\$0
test3	0	0	0	0	0	\$0	\$ 0	\$0
test4	0	0	0	0	0	\$0	\$0	\$0
test5	0	0	0	0	0	\$0	\$0	\$0
Others	0	0	0	0	0	\$0	\$ 0	\$0
Total (A)	0	0	0	0	0	\$0	\$0	\$0
B. Other Personnel	Count	Person Months	Person Months	Person Months	Auto Total Months	NSF	Matching	Auto Total

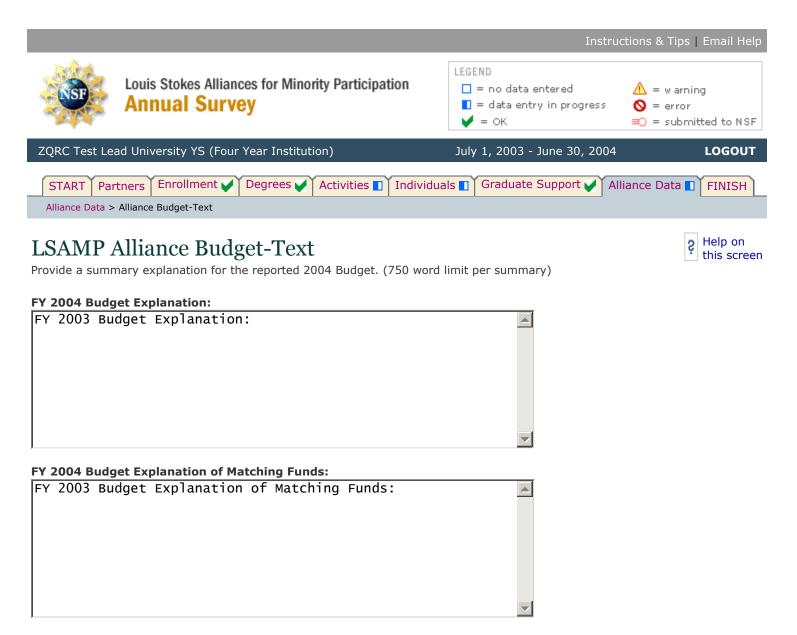
Post Doctoral Associates	0	0	0	0	0	\$0	\$0	\$0
Other Professionals	0	0	0	0	0	\$0	\$0	\$0
Graduate Students	0					\$0	\$0	\$0
Undergraduate Students	0					\$0	\$0	\$0
Secreterial/Clerical	0					\$0	\$ 0	\$0
Other	0					\$0	\$0	\$0
Total (A+B)	0	0	0	0	0	\$0	\$0	\$0
C. Fringe Benefits						\$0	\$0	\$0
Total (A+B+C)						\$0	\$0	\$0
D. Permanent Equipment	Cost					NSF	Matching	Auto Total
test6	\$0							
test7	\$0							
test8	\$0							
test9	\$0							
test11	\$0							
Total (D)	\$0					\$0	\$0	\$0
E. Travel						NSF	Matching	Auto Total
E.1. Domestic						\$0	\$0	\$0
E.2. Foreign						\$0	\$0	\$0

F.1. Stipends \$ 0 0 0 F.2. Travel \$ 0 0 0 F.3. Subsistence \$ 0 0 0 F.4. Other \$ 0 0 0 Total (F) \$ 0 0 0 G. Other Direct Costs Cost Count G.1. Materials and Supplies \$ 0 0 G.2. Publ Costs/Page Chrgs \$ 0 0 G.3. Consultant Services \$ 0 0	\$0 \$0 NSF Ma	\$ 0 Auto Total
F.3. Subsistence \$ 0	NSF Ma	Auto
F.4. Other \$0 0 0 Total (F) \$0 0 0 G. Other Direct Costs Cost Count G.1. Materials and Supplies \$0 0 G.2. Publ Costs/Page Chrgs \$0 0 G.3. Consultant Services \$0 0	NSF Ma	Auto
Total (F) \$0 0 0 G. Other Direct Costs Cost Count G.1. Materials and Supplies \$0 0 G.2. Publ Costs/Page Chrgs \$0 0 G.3. Consultant Services \$0 0	NSF Ma	Auto
G. Other Direct Costs Cost Count G.1. Materials and Supplies G.2. Publ Costs/Page Chrgs G.3. Consultant Services Cost Count O O O O O O O O O O O O O	NSF Ma	Auto
G.1. Materials and supplies \$0 0 0		
Supplies \$0 0 0 Costs/Page Chrgs \$0 0 Costs/Page \$0 Costs/	\$0 \$0	
G.3. Consultant Services \$0 0		\$0
Services \$10	\$0 \$0	\$0
G.4. Computer Sycs	\$0 \$0	\$0
(ADPE) \$ 0	\$0 \$0	\$0
G.5. Subcontracts \$0	\$0 \$0	\$0
G.6. Other \$ 0	\$0 \$0	\$0
Total (G) \$0	\$0 \$0	\$0
H. Total Direct (A thru G)	\$0 \$0	\$0
I. Indirect Costs	NSF Ma	Auto tching Total
test12	\$0 \$0	\$0
test13		\$0

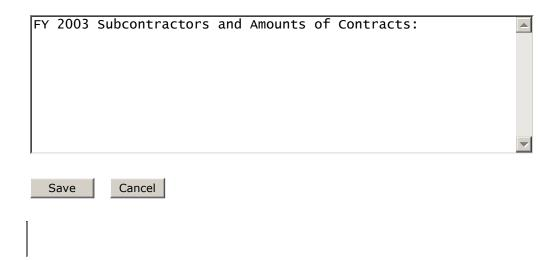
test14			\$0	\$0	\$0
test15			\$0	\$0	\$0
test16			\$0	\$0	\$0
Total Indirect (I)			\$0	\$0	\$0
J. Total Costs (H+I)			\$0	\$0	\$0
K. Residual Funds			\$0	\$0	\$0
L. Request Amount (J-K)			\$0	\$0	\$0

Save and Return to Alliance Data Menu

Cancel



FY 2004 Subcontractors and Amounts of Contracts:



		Instru	ctions & Tips Email Help			
The second secon	Louis Stokes Alliances for Minority Participation Annual Survey	LEGEND ☐ = no data entered ☐ = data entry in progress ✔ = OK				
ZQRC Test Lead	d University YS (Four Year Institution)	July 1, 2003 - June 30, 2004	LOGOUT			
START Partr	ners Enrollment Degrees Activities I Individ	uals Graduate Support 💜 Al	liance Data FINISH			
Non-Academic Partners Provide the name, type, and a brief description of your alliance's non-academic partners. Help on this screen						
Add New Part	ner					
Non-Academic P	artner:					
Type:	•					
Description:						
Save	cel					