

Centers for Medicare & Medicaid Services CMS eXpedited Life Cycle (XLC)

Medicaid and CHIP Program (MACPro)

AQM 2018 – Follow-Up After Emergency
Department Visit for Mental Illness or Alcohol and
Other Drug Abuse or Dependence (FUA/FUM-AD)
Core Measure PRA document

Version 1.0 07/01/2018

Document Number: 354-AMQ 2018 FUA/FUM-AD PRA document-D **Contract Number:** HHSM-500-2007-00024I: HHSM-500-T0014

CMS XLC Table of Contents

Table of Contents

1.	FUA/F	FUM-AD Core Measure Screenshots	. 1
	1.1 1.2 1.3 1.4 1.5 1.6	Are you reporting on this measure? Measurement Specification – Path 1 Measurement Specification – Path 2 Data Source Performance Measure Deviations from Measurement Specifications	1 2 3
	1.7	Optional Measure Stratification	
Αţ	pendi	x A: Acronyms	9
		List of Figures	
Fiç	gure 1:	Are you reporting on this measure?	. 1
Fi	gure 2:	Measurement Specification – Path 1	. 1
Fiç	gure 3:	Measurement Specification – Path 2	. 1
Fiç	gure 4:	Data Source	2
Fiç	gure 5:	Performance Measure	3
Fiç	gure 6:	Deviations from Measurement Specifications – Screenshot 1	4
Fiç	gure 7:	Deviations from Measurement Specifications – Screenshot 2	5
Fi	gure 8:	Deviations from Measurement Specifications – Screenshot 3	6
Fi	gure 9:	Deviations from Measurement Specifications – Screenshot 4	6
Fiç	gure 10	: Optional Measure Stratification – Screenshot 1	7
Fi	gure 11	: Optional Measure Stratification – Screenshot 2	8
		List of Tables	
Ta	ble 1: /	Acronyms	9

FUA/FUM-AD Core Measure Screenshots

1.1 Are you reporting on this measure?



Figure 1: Are you reporting on this measure?

1.2 Measurement Specification – Path 1



Figure 2: Measurement Specification – Path 1

1.3 Measurement Specification – Path 2

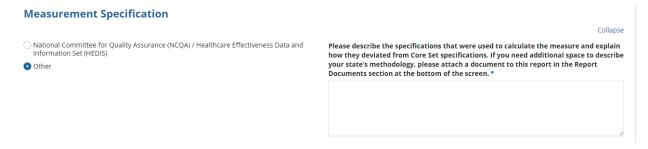


Figure 3: Measurement Specification – Path 2

1.4 Data Source

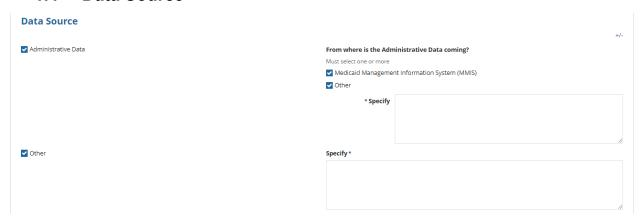


Figure 4: Data Source

1.5 Performance Measure

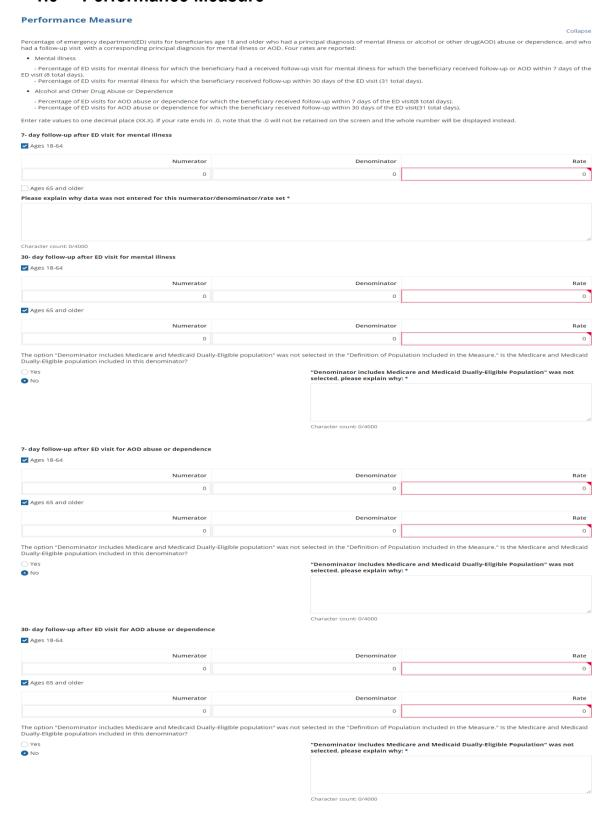


Figure 5: Performance Measure

1.6 Deviations from Measurement Specifications

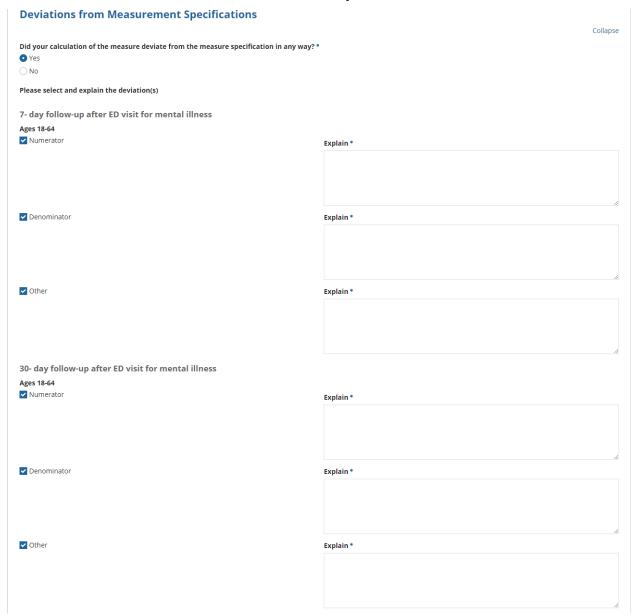


Figure 6: Deviations from Measurement Specifications - Screenshot 1

Ages 65 and Older	
✓ Numerator	Explain *
✓ Denominator	Explain *
Denominator .	схрані -
✓ Other	Explain *
7- day follow-up after ED visit for AOD abuse or dependence	
Ages 18-64 ✓ Numerator	Fundam #
	Explain *
✓ Denominator	Explain *
✓ Other	Explain *

Figure 7: Deviations from Measurement Specifications – Screenshot 2

Ages 65 and Older	
✓ Numerator	Explain *
✓ Denominator	
Denominator	Explain *
✓ Other	Explain *
20. day fallow up after FD visit for ACD - by	
30- day follow-up after ED visit for AOD abuse or dependence Ages 18-64	
▼ Numerator	Explain *
✓ Denominator	Explain *
✓ Other	Explain *
Figure 9: Deviations from Macaure	ment Checifications Corresponds 2
rigure o. Deviations from Measure	ment Specifications – Screenshot 3
Ages 65 and Older	
▼ Numerator	Explain *
☑ Denominator	Explain *
☑ Other	Explain *

Figure 9: Deviations from Measurement Specifications – Screenshot 4

1.7 Optional Measure Stratification

Note: Same N/D/R sets are applicable under each of the stratification

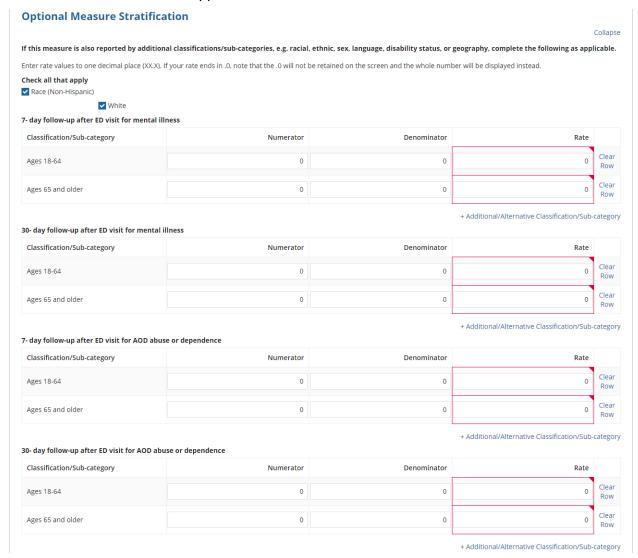


Figure 10: Optional Measure Stratification - Screenshot 1

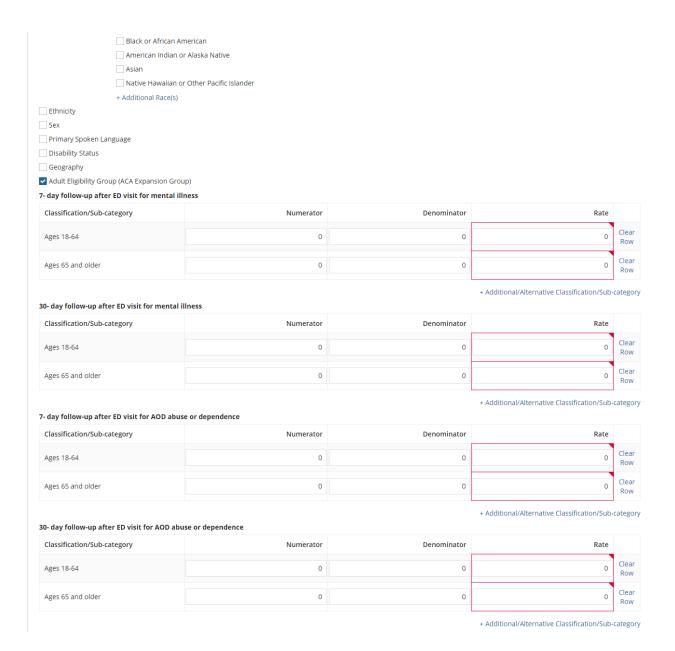


Figure 11: Optional Measure Stratification - Screenshot 2

Appendix 1: Acronyms

Table 1: Acronyms

Acronym	Definition
AQM	Adult Quality Measures
FUA	Follow-Up After Emergency Department Visit for Mental Illness or Alcohol and Other Drug Dependence
PRA	Paperwork Reduction Act of 1995