

## Centers for Medicare & Medicaid Services CMS expedited Life Cycle (XLC)

# **Medicaid and CHIP Program (MACPro)**

# AQM 2018 - Medical Assistance With Smoking and Tobacco Use Cessation (MSC-AD) Core Measure PRA document

Version 1.0 09/05/2018

**Document Number:** 358-AQM 2018 MSC-AD PRA document-D **Contract Number:** HHSM-500-2007-00024I: HHSM-500-T0014

## **Table of Contents**

1.	Medical Assistance With Smoking and Tobacco Use Cessation (MSC-AD) Core Measure – Screenshots		
	1.1 Are you reporting on this measure? 1.2 Measurement Specification – Path 1 1.3 Measurement Specification – Path 2 1.4 Data Source 1.5 Performance Measure 1.6 Deviations from Measurement Specifications 1.7 Optional Measure Stratification	1 2 2 4	
Ар	pendix A: Acronyms	10	
	List of Figures		
Fig	ure 1: Are you reporting on this measure?	1	
Fig	ure 2: Measurement Specification – 1	1	
Fig	ure 3: Measurement Specification – 2	1	
Fig	ure 4: Data Source	2	
Fig	ure 5: Performance Measure – 1	2	
Fig	ure 6: Performance Measure – 2	3	
Fig	ure 7: Performance Measure – 3	3	
Fig	ure 8: Deviations from Measurement Specifications – 1	4	
Fig	ure 9: Deviations from Measurement Specifications – 2	5	
	ure 10: Deviations from Measurement Specifications – 3		
Fig	ure 11: Deviations from Measurement Specifications – 4	7	
Fig	ure 12: Optional Measure Stratification – 1	8	
Fig	ure 13: Optional Measure Stratification – 2	9	

CMS XLC List of Tables

## **List of Tables**

Table	1: Acronyms		. 1	C
-------	-------------	--	-----	---

## Medical Assistance With Smoking and Tobacco Use Cessation (MSC-AD) Core Measure – Screenshots

### 1.1 Are you reporting on this measure?

Medical Assistance With Smoking and Tobacco Use Cessation (MSC-AD)




Figure 1: Are you reporting on this measure?

#### 1.2 Measurement Specification – Path 1



Figure 2: Measurement Specification - 1

## 1.3 Measurement Specification - Path 2

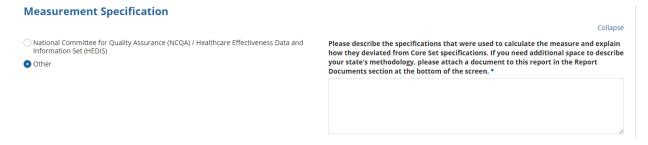


Figure 3: Measurement Specification - 2

#### 1.4 Data Source



Figure 4: Data Source

#### 1.5 Performance Measure

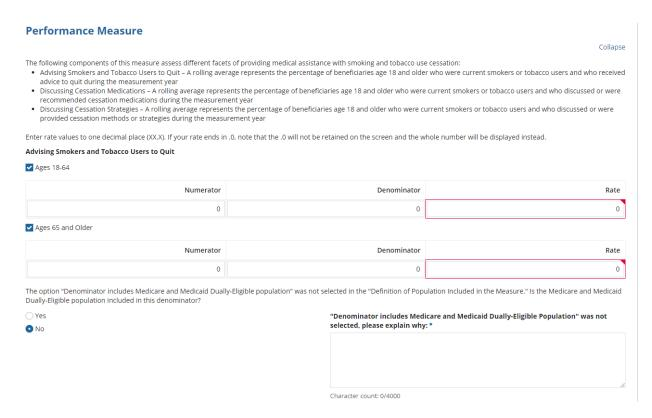


Figure 5: Performance Measure - 1

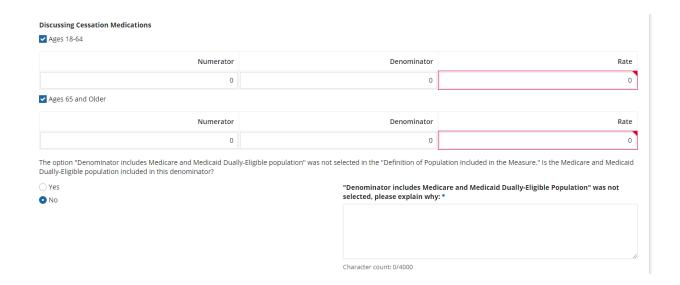


Figure 6: Performance Measure – 2

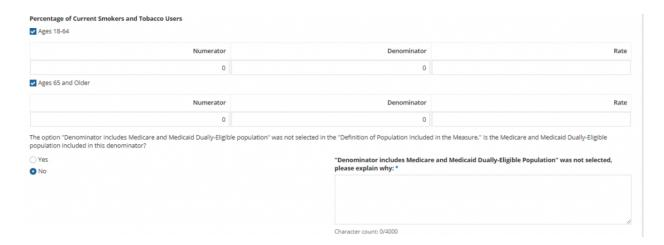


Figure 7: Performance Measure - 3

## 1.6 Deviations from Measurement Specifications

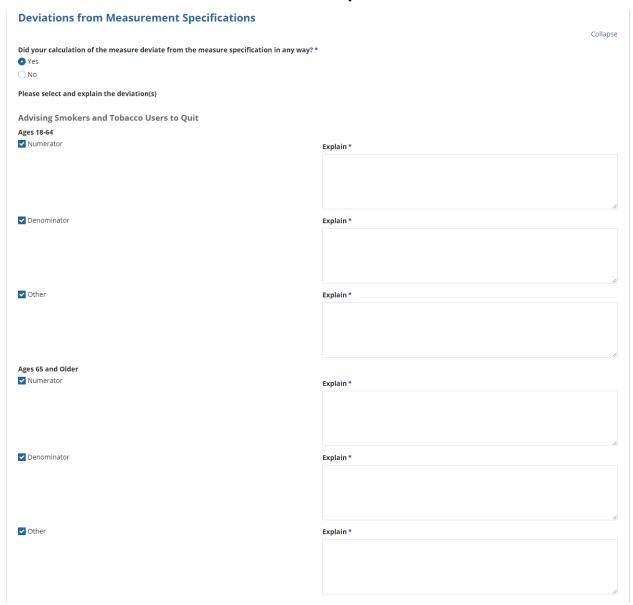


Figure 8: Deviations from Measurement Specifications - 1

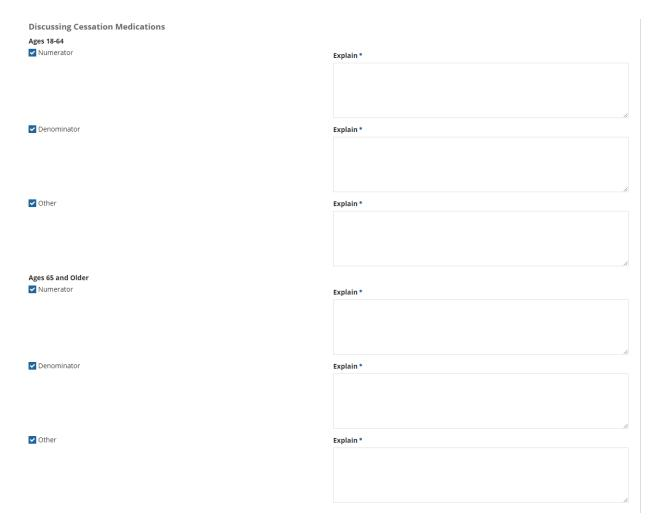


Figure 9: Deviations from Measurement Specifications - 2

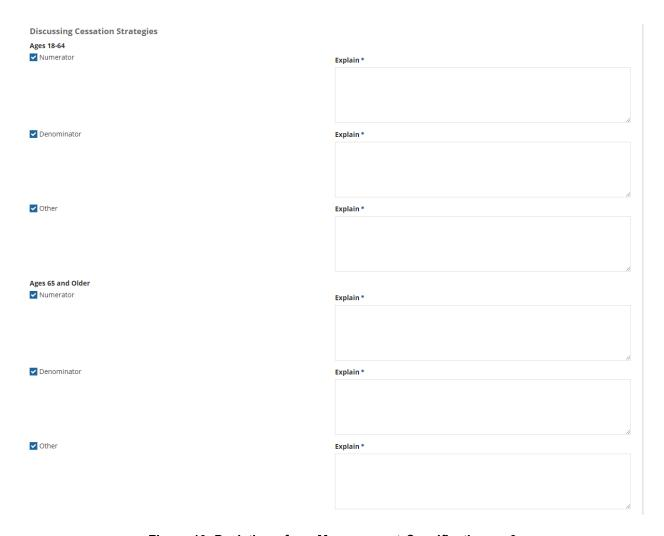


Figure 10: Deviations from Measurement Specifications - 3




Figure 11: Deviations from Measurement Specifications - 4

## 1.7 Optional Measure Stratification

Note: Same N/D/R sets are displayed under each of the stratification categories.

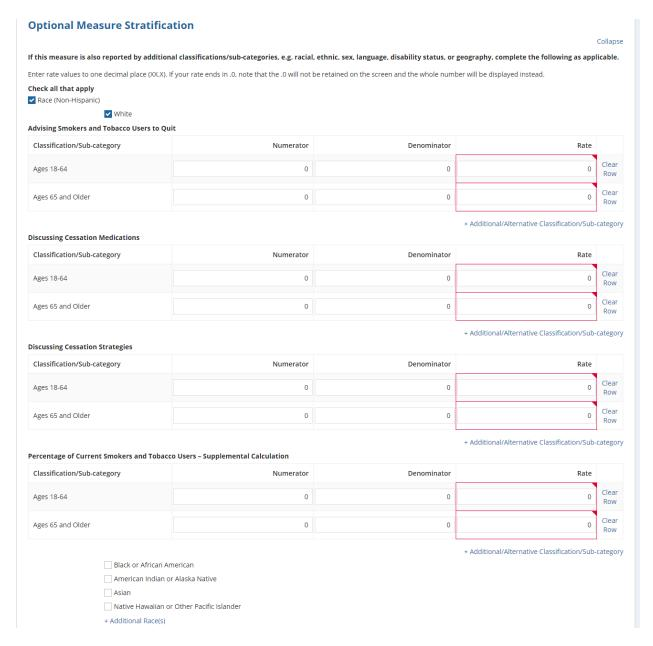


Figure 12: Optional Measure Stratification - 1

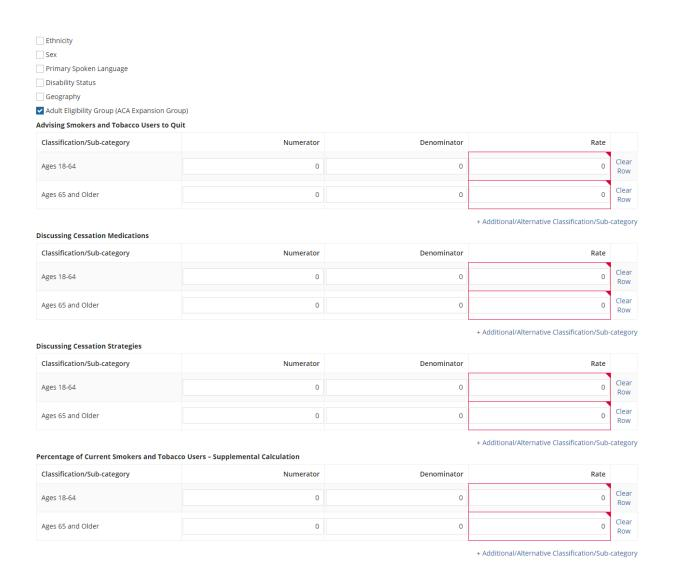


Figure 13: Optional Measure Stratification - 2

## Appendix A: Acronyms

Table 1: Acronyms

Acronym	Literal Translation
AQM	Adult Quality Measure
PRA	Paper Reduction Act of 1995