

Centers for Medicare & Medicaid Services CMS eXpedited Life Cycle (XLC)

Medicaid and CHIP Program (MACPro)

CQM 2018 - Childhood Immunization Status (CIS-CH) Core Measure PRA Document

Version 1.0 06/29/2018

Document Number: 392-CQM 2018-CIS-CH-PRA-D

Contract Number: HHSM-500-2007-00024I: HHSM-500-T0014

CMS XLC Table of Contents

Table of Contents

1. Cł	hildhood Immunization Status (CIS-CH) Screenshots	1
1.: 1.: 1.: 1.: 1.: 1.: 1.: 1.:	Measurement Specifications – Path 1	1 2 3 4 5 6 7 8 9 12 12 13 15 15
	List of Figures	
	re 1: Are you reporting on this measure?	
Figure	re 2: Measurement Specifications – Path 1	1
Figure	re 3: Measurement Specifications – Path 2	1
Figure	re 4 : Data Source	2
U	o T. Bala Godiso	2
	re 5: Date Range	
Figure		2
Figure Figure	re 5: Date Range	2 3
Figure Figure Figure	re 5: Date Rangere 6: Definition of Population Included in the Measure	2 3 4

CMS XLC List of Tables

Figure 10: Performance Measure - Path 1 – Screenshot 4	7
Figure 11: Performance Measure – Path 2- Screenshot 1	8
Figure 12: Performance Measure – Path 2 – Screenshot 2	8
Figure 13: Performance Measure – Path 2- Screenshot 3	9
Figure 14: Performance Measure – Path 2- Screenshot 4	9
Figure 15: Performance Measure – Path 2- Screenshot 5	. 10
Figure 16: Deviations from Measure Specifications – Path 1 Screenshot 1	. 11
Figure 17: Deviations from Measure Specifications – Path 1 - Screenshot 2	. 12
Figure 18: Deviations from Measure Specifications – Path 2	. 13
Figure 19: Combined Rate(s) from Multiple Reporting Units	. 13
Figure 20: Additional Notes/Comments on Measure (Optional)	. 13
Figure 21: Optional Measure Stratification – Screenshot 1	. 14
Figure 22: Optional Measure Stratification – Screenshot 2	. 15
Figure 23: Optional Measure Stratification – Screenshot 3	. 15

List of Tables

No table of figures entries found.

1. Childhood Immunization Status (CIS-CH) Screenshots

1.1 Are you reporting on this measure?




Figure 1: Are you reporting on this measure?

1.2 Measurement Specifications – Path 1



Figure 2: Measurement Specifications - Path 1

1.3 Measurement Specifications – Path 2

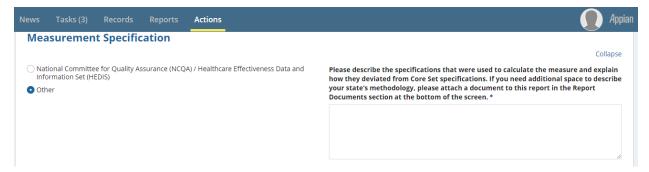


Figure 3: Measurement Specifications – Path 2

CMS XLC Data Source

1.4 Data Source

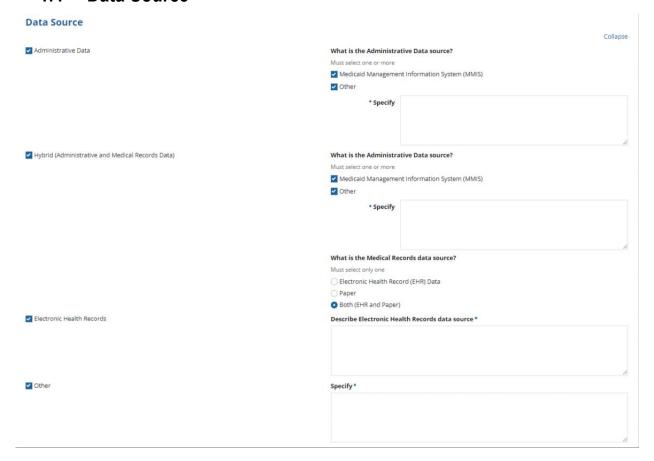


Figure 4 : Data Source

1.5 Date Range



Figure 5: Date Range

1.6 Definition of Population Included in the Measure

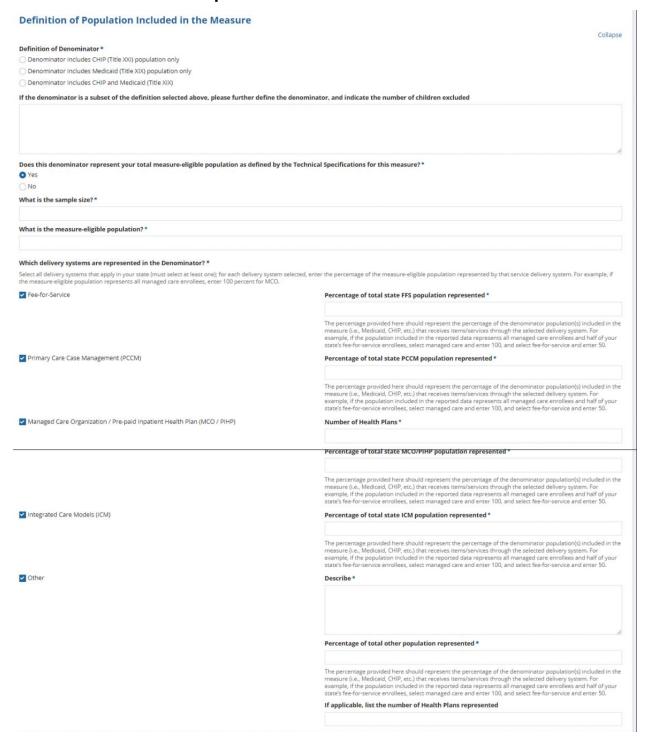


Figure 6: Definition of Population Included in the Measure

1.7 Performance Measure - Path 1 – Screenshot 1

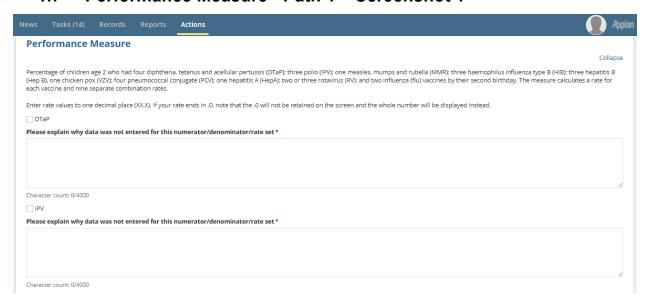


Figure 7: Performance Measure - Path 1 - Screenshot 1

1.0 4 06/29/2018

1.8 Performance Measure - Path 1 – Screenshot 2

MMR	
Please explain why data was not entered for this numerator/denominator/rate set *	
Character count: 0/4000	
HIB	
Please explain why data was not entered for this numerator/denominator/rate set *	
Character count: 0/4000	
□ Нер В	
Please explain why data was not entered for this numerator/denominator/rate set *	
Character count: 0/4000	
VZV Please explain why data was not entered for this numerator/denominator/rate set *	
Please explain why data was not entered for this mullierator/denominator/rate set	
Character count: 0/4000	
□ PCV	
Please explain why data was not entered for this numerator/denominator/rate set *	
Character count: 0/4000	
☐ Hep A	
Please explain why data was not entered for this numerator/denominator/rate set *	
Character count: 0/4000	
RV	
Please explain why data was not entered for this numerator/denominator/rate set *	
Character count: 0/4000	
Flu Please explain why data was not entered for this numerator/denominator/rate set *	
riesse exprain viry waxa vias not entered for this numerator/denominator/rate set -	
Character count: 0/4000	

Figure 8: Performance Measure - Path 1 – Screenshot 2

1.9 Performance Measure - Path 1 - Screenshot 3

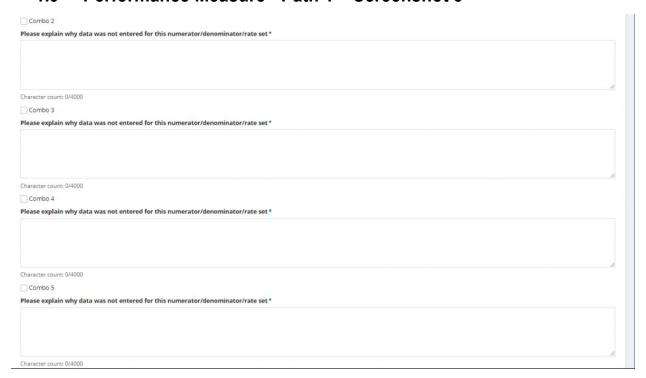


Figure 9: Performance Measure - Path 1 - Screenshot 3

1.10 Performance Measure - Path 1 - Screenshot 4

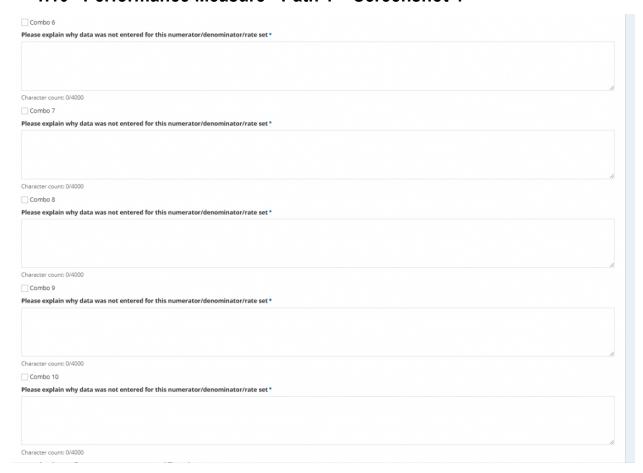


Figure 10: Performance Measure - Path 1 - Screenshot 4

1.11 Performance Measure – Path 2- Screenshot 1

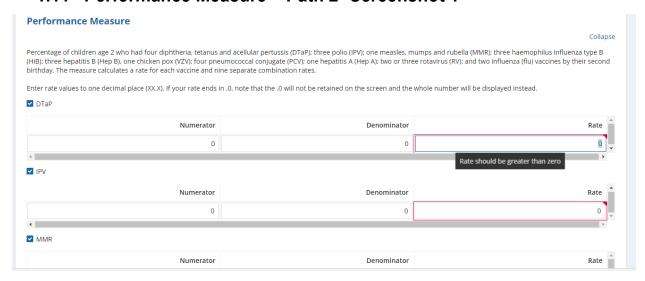


Figure 11: Performance Measure – Path 2- Screenshot 1

1.12 Performance Measure - Path 2 - Screenshot 2

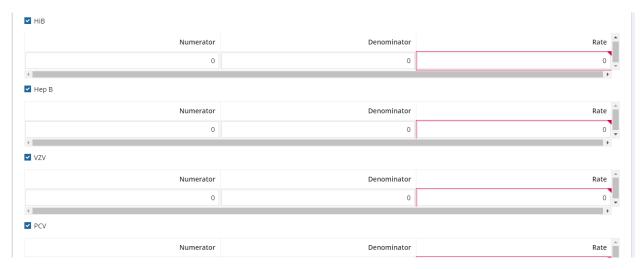


Figure 12: Performance Measure – Path 2 – Screenshot 2

1.13 Performance Measure - Path 2 - Screenshot 3, 4, 5

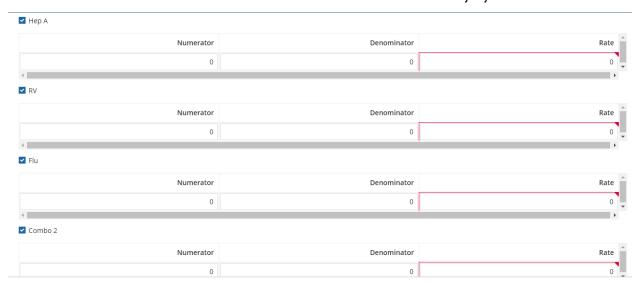


Figure 13: Performance Measure - Path 2- Screenshot 3

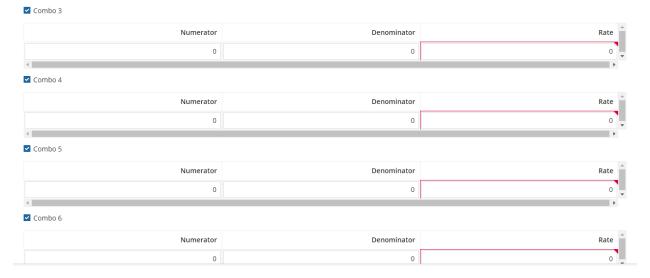


Figure 14: Performance Measure – Path 2- Screenshot 4

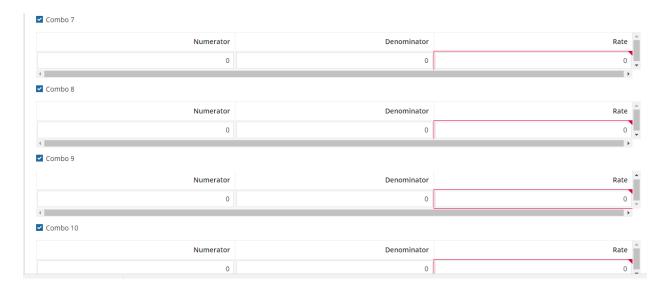


Figure 15: Performance Measure – Path 2- Screenshot 5

1.14 Deviations from Measure Specifications – Path 1-Screenshot 1



Figure 16: Deviations from Measure Specifications – Path 1 Screenshot 1

1.15 Deviations from Measure Specifications – Path 1- Screenshot 2

Combo 3	
Numerator	
Denominator	
Other	
Combo 4	
Numerator	
Denominator	
Other	
Combo 5 Numerator	
Denominator	
Other	
Combo 6 Numerator	
Denominator	
Other	
Combo 7 Numerator	
Denominator	
Other	
Combo 8 Numerator	
Numerator	
Numerator Denominator	
Numerator Denominator Other Combo 9	
Numerator Denominator Other Combo 9 Numerator	
Numerator Denominator Other Combo 9 Numerator Denominator	
Numerator Denominator Other Combo 9 Numerator Denominator Other Combo 10	

Figure 17: Deviations from Measure Specifications – Path 1 - Screenshot 2

1.16 Deviations from Measure Specifications- Path 2

Note: Same N/D/R sets are displayed under each of the specification categories shown above



Figure 18: Deviations from Measure Specifications – Path 2

1.17 Combined Rate(s) from Multiple Reporting Units

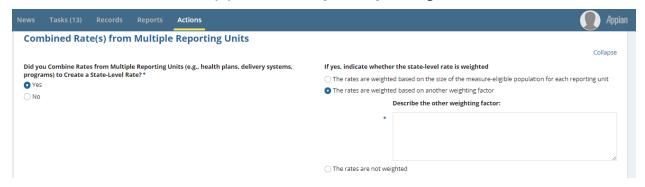


Figure 19: Combined Rate(s) from Multiple Reporting Units

1.18 Additional Notes/Comments on Measure



Figure 20: Additional Notes/Comments on Measure (Optional)

1.19 Optional Measure Stratification - Screenshot 1

Note: Same N/D/R sets are displayed under each of the stratification categories

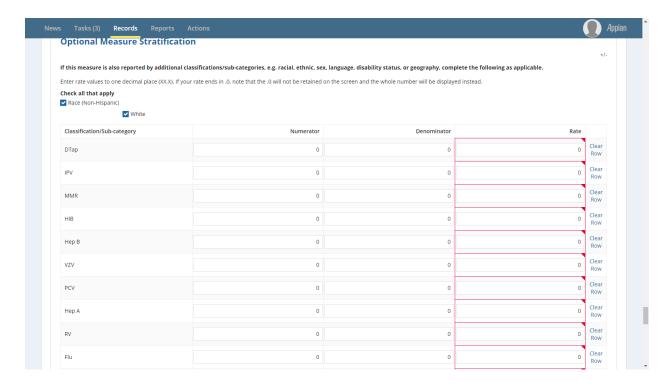


Figure 21: Optional Measure Stratification - Screenshot 1

1.20 Optional Measure Stratification – Screenshot 2

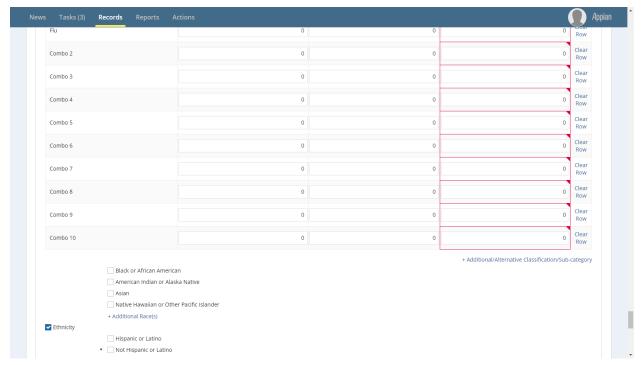


Figure 22: Optional Measure Stratification - Screenshot 2

1.21 Optional Measure Stratification – Screenshot 3



Figure 23: Optional Measure Stratification – Screenshot 3

Appendix A: Acronyms

Table 1: Acronyms

Acronym	Definition
CQM	Child Quality Measures
PRA	Paperwork Reduction Act of 1995