

# Centers for Medicare & Medicaid Services CMS eXpedited Life Cycle (XLC)

# **Medicaid and CHIP Program (MACPro)**

# CQM 2018 - Live Births Weighing Less Than 2,500 Grams (LBW-CH) Core Measure PRA Document

Version 1.0 06/29/2018

Document Number: 415-CQM 2018-LBW-CH-PRA-D

Contract Number: HHSM-500-2007-00024I: HHSM-500-T0014

# **Table of Contents**

1. Liv	ve Births Weighing Less Than 2,500 Grams (LBW-CH) Screenshots	1		
1.1 1.2 1.3 1.4 1.5 1.6 1.7 1.8 1.1	Measurement Specifications – Path 2	122344555		
Appe	Appendix A: Acronyms7			
	List of Figures			
Figure	e 1: Measurement Specifications – Path 1	1		
Figure 2: Measurement Specifications – Path 21				
Figure 3: Data Source				
Figure 4: Date Range				
Figure 5: Definition of Population Included in the Measure				
Figure 6: Performance Measure				
Figure	Figure 7: Deviations from Measure Specifications			
Figure	Figure 8: Combined Rate(s) from Multiple Reporting Units			
Figure	Figure 9: Additional Notes/Comments on Measure (Optional)5			
Figure	Figure 10: Optional Measure Stratification – Screenshot 15			
Figure	Figure 11: Optional Measure Stratification – Screenshot 2			

CMS XLC List of Tables

# **List of Tables**

No table of figures entries found.

## Live Births Weighing Less Than 2,500 Grams (LBW-CH) Screenshots

#### 1.1 Measurement Specifications – Path 1



Figure 1: Measurement Specifications - Path 1

## 1.2 Measurement Specifications - Path 2



Figure 2: Measurement Specifications – Path 2

CMS XLC Data Source

#### 1.3 Data Source

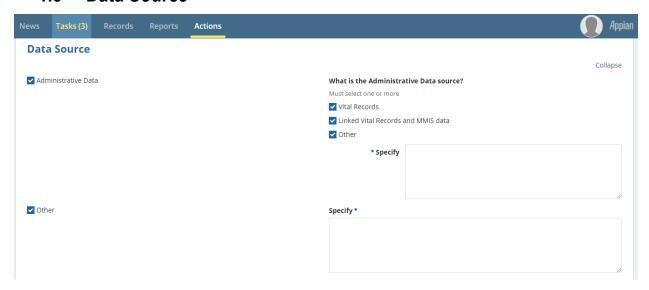


Figure 3: Data Source

#### 1.4 Date Range

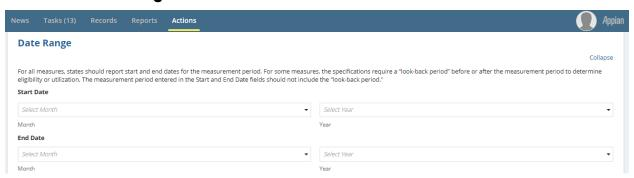


Figure 4: Date Range

#### 1.5 Definition of Population Included in the Measure

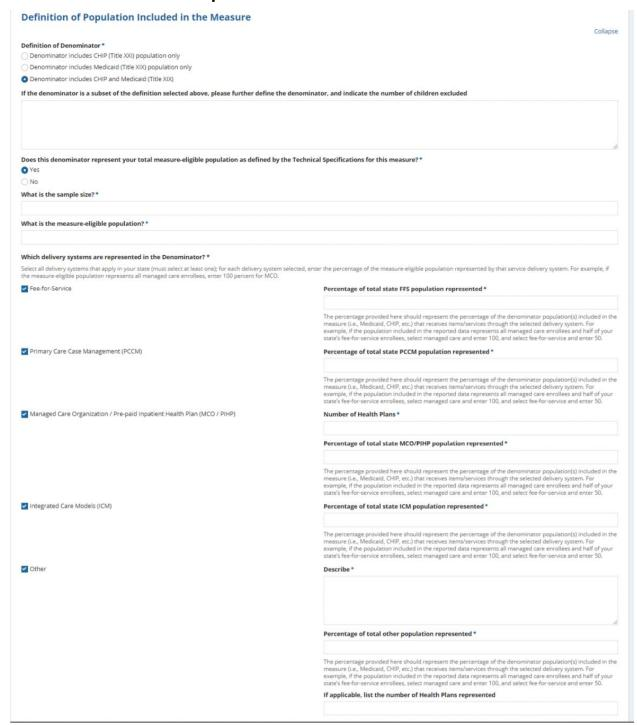


Figure 5: Definition of Population Included in the Measure

CMS XLC Performance Measure

## 1.6 Performance Measure

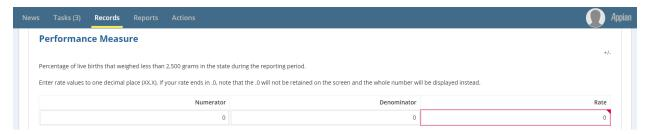


Figure 6: Performance Measure

## 1.7 Deviations from Measure Specifications

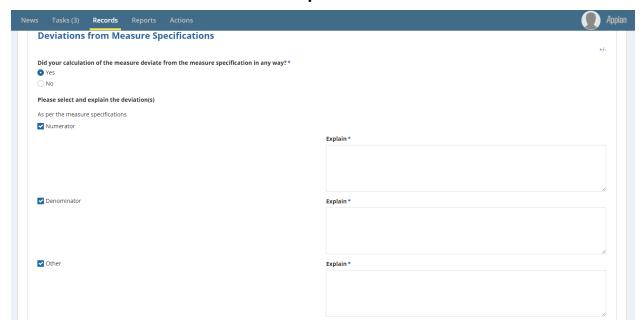


Figure 7: Deviations from Measure Specifications

#### 1.8 Combined Rate(s) from Multiple Reporting Units

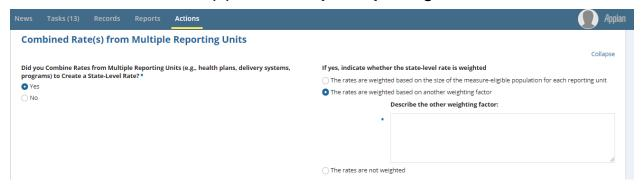


Figure 8: Combined Rate(s) from Multiple Reporting Units

#### 1.9 Additional Notes/Comments on Measure (Optional)



Figure 9: Additional Notes/Comments on Measure (Optional)

## 1.10 Optional Measure Stratification – Screenshot 1

Note: Same N/D/R sets are displayed under each of the stratification categories

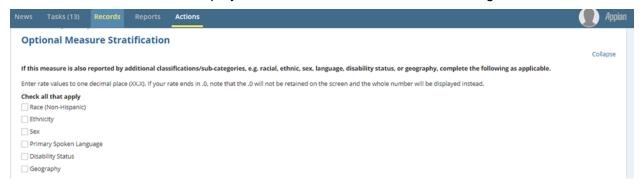


Figure 10: Optional Measure Stratification – Screenshot 1

## 1.11 Optional Measure Stratification – Screenshot 2

Note: Same N/D/R sets are displayed under each of the stratification categories

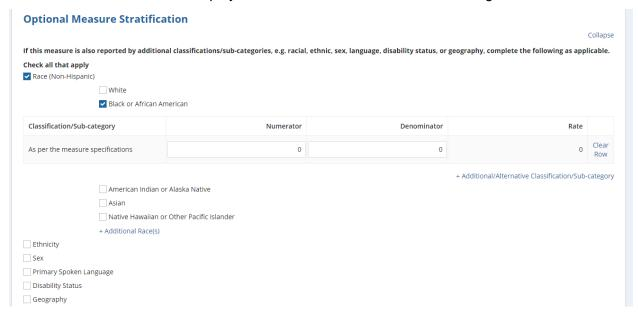


Figure 11: Optional Measure Stratification – Screenshot 2

# **Appendix A: Acronyms**

Table 1: Acronyms

Acronym	Definition
CQM	Child Quality Measures
PRA	Paperwork Reduction Act of 1995