# **Table of Contents**

<u>ection</u>	
Attachment 19. PATH Study Field Data Collection Materials	
AM2 – Study Brochure	
RS3 – SIMY Card	
RS3a – SIMY Doorhanger	
RS4 – PATH Interviewer ID Badge	
RS5 – Interviewer Authorization Letter	
RS7b-A – Refusal Conversion Letter: Too Busy - Adult	
RS7b-E – Refusal Conversion Letter: Too Busy – Emancipated Youth	
RS7b-P – Refusal Conversion Letter: Too Busy – Parent	
RS7b-T – Refusal Conversion Letter: Too Busy – Emancipated	
Youth Turning Adult	
RS7f-A – Refusal Conversion Letter: General - Adult	
RS7f-E – Refusal Conversion Letter: General – Emancipated	••
Youth	
RS7f-P – Refusal Conversion Letter: General – Parent	
RS7f-T – Refusal Conversion Letter: General – Emancipated	-
Youth Turning Adult	
RS7g-A – Refusal Conversion Letter: Worried About	-
Confidentiality - Adult	
RS7g-E – Refusal Conversion Letter: Worried About	
Confidentiality – Emancipated Youth	
RS7g-P – Refusal Conversion Letter: Worried About	
Confidentiality – Parent	
RS7g-T – Refusal Conversion Letter: Worried About	
Confidentiality – Emancipated Youth Turning Adult	
RS7h-A – Refusal Conversion Letter: Max Calls - Adult	
RS7h-E – Refusal Conversion Letter: Max Calls – Emancipated	
Youth	
RS7h-P – Refusal Conversion Letter: Max Calls – Parent	
RS7h-T – Refusal Conversion Letter: Max Calls – Emancipated	
Youth Turning Adult	
RS7i-A – Refusal Conversion Letter: Non-User - Adult	
RS7i-E – Refusal Conversion Letter: Non-User – Emancipated	
Youth	
RS7i-P – Refusal Conversion Letter: Non-User – Parent	
RS7i-T – Refusal Conversion Letter: Non-User – Emancipated	
Youth Turning Adult	

### **Contents (continued)**

Section Sectio	<u>Page</u>
Attachment 19. PATH Study Field Data Collection Materials	
RS7k – Refusal Conversion Letter: Gatekeeper/No Solicitation	33
RS7m-A – Refusal Conversion Letter: Anti Survey - Adult	34
RS7m-E – Refusal Conversion Letter: Anti Survey –	
Emancipated Youth	35
RS7m-P – Refusal Conversion Letter: Anti Survey – Parent	36
RS7m-T – Refusal Conversion Letter: Anti Survey –	
Emancipated Youth Turning Adult	37
RS8a – Urine Collection Instructions	38
RS9 – PATH Blood Collection Brochure (Hooper Holmes)	39
RS10 – Adult Payment Receipt	41
RS10a – Youth Payment Receipt	42
RS10b – Parent Payment Receipt	43
RS11 – How to Get Help Brochure	44
RS12 – Interviewer Appointment Card	46
RS13 – Health Professional Appointment Card	48
RS14 – Debit Card Carrier	50



# Will I get anything for being in the PATH Study?

Yes. As a thank you, each adult household member selected for the PATH Study will be offered up to \$85 for fully participating in both of two home visits.

Each selected youth will be offered \$25 for completing an interview. Parents will be offered \$10 for completing an interview about the youth.

# How can I get more information about the PATH Study?

The PATH Study interviewer can answer any questions you have about the study.

Also, for additional information on the study, you can go to the PATH Study website at www.pathstudyinfo. nih.gov (if you have a smartphone, you can scan the QR code below to visit the website) or call toll-free at 1-888-311-1819.









www.pathstudyinfo.nih.gov



A collaboration between the NIH and FDA

New National Study on Tobacco and Health



Welcome to the PATH Study!

Your household and thousands of others have been selected to be in one of the most important national health studies ever done in the United States.



### What is the PATH Study?

The National Institutes of Health (NIH), in partnership with the Food and Drug Administration (FDA), is sponsoring an exciting new study on tobacco and health, called the PATH Study. This study will include people age 12 and older, whether or not they use tobacco.

The study will teach us about why and how people are using—or not using—different types of tobacco products (not just cigarettes) and how use may affect health. Because we want to know why people do not use tobacco products, **including tobacco non-users is critical**. The goal is to interview about 59,000 people at their homes, making the PATH Study the largest of its kind ever done.

The information we collect will be used for research purposes only. The study will keep this information private; it will only be seen by individuals working on the study.

#### Why was my household selected?

The PATH Study selected your address by chance from a list of addresses. Whether or not to participate is up to you. However, the study results will be much more complete and useful if your household agrees to participate.

#### What happens next?

In the next few weeks, one of the PATH Study interviewers will visit your home. The interviewer would like to talk to an adult and ask questions about the people who live in your household. We will use the answers to select people to participate in the study.

- If an adult in your household is selected for the study, we will ask him or her to take part in an interview. The person can decide whether or not to be part of the study. If you are selected, we hope you will agree to participate.
- If a person 12 to 17 years old is selected, we will interview him or her only if a parent or guardian gives permission, and the youth agrees to participate.



#### Why should I be part of this study?

You should be part of the PATH Study because the results may help to improve the health of millions of Americans.

Whether or not you use tobacco, you will be an important part of what is learned about tobacco products and how they may affect health. Your participation can make a difference.



#### How will you protect my privacy?

All the information you give to the PATH Study will be kept private.

- Your answers will not be connected with your name.
- We will identify your answers by a number only.
- Your name and contact information will be kept separately in secure computer files.





Sorry I Missed You!	Sorry I Missed You!
Hello	Hello
I visited today to talk with you about the Population Assessment of Tobacco and Health (PATH) Study. This study will look at tobacco use and how it may affect the health of people in the United States. It will include both people who use tobacco and those who don't. This study is being conducted by Westat for the National Institutes of Health (NIH), in partnership with the Food and Drug Administration (FDA).	I visited today to talk with you about the Population Assessment of Tobacco and Health (PATH) Study. This study will look at tobacco use and how it may affect the health of people in the United States. It will include both people who use tobacco and those who don't. This study is being conducted by Westat for the National Institutes of Health (NIH), in partnership with the Food and Drug Administration (FDA).
I'm sorry that I didn't find you at home. In the next few days, I'll try to contact you again.	I'm sorry that I didn't find you at home. In the next few days, I'll try to contact you again.
Thank you for your cooperation.	Thank you for your cooperation.
Sincerely,	Sincerely,
Interviewer Name	Interviewer Name
	DateOver
DateOver   PATH Population Assessment of Tobacco and Health	PATH Population Assessment of Tobacco and Health
Date  PATH  Population Assessment of Tobacco and Health  A collaboration between the NIH and FDA  Sorry I Missed You!	PATH Population Assessment of Tobacco and Health A collaboration between the NIH and FDA  Sorry 1 Missed You!
PATH Population Assessment of Tobacco and Health A collaboration between the NIH and FDA	PATH Population Assessment of Tobacco and Health A collaboration between the NIH and FDA
PATH Population Assessment of Tobacco and Health A collaboration between the NIH and FDA  Sorry I Missed You!	PATH Population Assessment of Tobacco and Health A collaboration between the NIH and FDA  Sorry I Missed You!
FOUNDATION Assessment of Tobacco and Health  A collaboration between the NIH and FDA  Sorry I Missed You!  Hello  I visited today to talk with you about the Population Assessment of Tobacco and Health (PATH) Study. This study will look at tobacco use and how it may affect the health of people in the United States. It will include both people who use tobacco and those who don't. This study is being conducted by Westat for the National Institutes of Health (NIH),	FOULTH Population Assessment of Tobacco and Health  A collaboration between the NiH and FDA  Sorry I Missed You!  Hello  I visited today to talk with you about the Population Assessment of Tobacco and Health  (PATH) Study. This study will look at tobacco use and how it may affect the health of people in the United States. It will include both people who use tobacco and those who don't. This study is being conducted by Westat for the National Institutes of Health (NIH),
Fopulation Assessment of Tobacco and Health  A collaboration between the NiH and FDA  Sorry I Missed You!  Hello  I visited today to talk with you about the Population Assessment of Tobacco and Health  (PATH) Study. This study will look at tobacco use and how it may affect the health of people in the United States. It will include both people who use tobacco and those who don't. This study is being conducted by Westat for the National Institutes of Health (NIH), in partnership with the Food and Drug Administration (FDA).	FATH Population Assessment of Tobacco and Health A collaboration between the NiH and FDA  Sorry I Missed You!  Hello I visited today to talk with you about the Population Assessment of Tobacco and Health (PATH) Study. This study will look at tobacco use and how it may affect the health of people in the United States. It will include both people who use tobacco and those who don't. This study is being conducted by Westat for the National Institutes of Health (NIH), in partnership with the Food and Drug Administration (FDA).
Forth Population Assessment of Tobacco and Health A collaboration between the NIH and FDA  Sorry I Missed You!  Hello  I visited today to talk with you about the Population Assessment of Tobacco and Health (PATH) Study. This study will look at tobacco use and how it may affect the health of people in the United States. It will include both people who use tobacco and those who don't. This study is being conducted by Westat for the National Institutes of Health (NIH), in partnership with the Food and Drug Administration (FDA).  I'm sorry that I didn't find you at home. In the next few days, I'll try to contact you again.	Fopulation Assessment of Tobacco and Health  A collaboration between the NIH and FDA  Sorry I Missed You!  Hello  I visited today to talk with you about the Population Assessment of Tobacco and Health (PATH) Study. This study will look at tobacco use and how it may affect the health of people in the United States. It will include both people who use tobacco and those who don't. This study is being conducted by Westat for the National Institutes of Health (NIH), in partnership with the Food and Drug Administration (FDA).  I'm sorry that I didn't find you at home. In the next few days, I'll try to contact you again.
Fogulation Assessment of Tobacco and Health  A collaboration between the NiH and FDA  Sorry I Missed You!  Hello  I visited today to talk with you about the Population Assessment of Tobacco and Health (PATH) Study. This study will look at tobacco use and how it may affect the health of people in the United States. It will include both people who use tobacco and those who don't. This study is being conducted by Westat for the National Institutes of Health (NIH), in partnership with the Food and Drug Administration (FDA).  I'm sorry that I didn't find you at home. In the next few days, I'll try to contact you again.  Thank you for your cooperation.	Forth Population Assessment of Tobacco and Health A collaboration between the NiIH and FDA  Sorry I Missed You!  Hello I visited today to talk with you about the Population Assessment of Tobacco and Health (PATH) Study. This study will look at tobacco use and how it may affect the health of people in the United States. It will include both people who use tobacco and those who don't. This study is being conducted by Westat for the National Institutes of Health (NIH), in partnership with the Food and Drug Administration (FDA).  I'm sorry that I didn't find you at home. In the next few days, I'll try to contact you again. Thank you for your cooperation.





#### **Contact Information Contact Information**

If you want more information about this study or to schedule an appointment at a convenient time, please call our toll-free number, 1-888-311-1819, weekdays between 9:00 a.m. and 5:30 p.m. Eastern Time.

You may also visit the PATH Study website at www.pathstudyinfo.nih.gov.

If you have a smartphone, you can scan the QR code to visit the website.



If you have a smartphone, you can scan the QR code to visit the website.

If you want more information about this study or to schedule an appointment at

a convenient time, please call our toll-free number, 1-888-311-1819, weekdays

You may also visit the PATH Study website at www.pathstudyinfo.nih.gov.

between 9:00 a.m. and 5:30 p.m. Eastern Time.







#### **Contact Information**

If you want more information about this study or to schedule an appointment at a convenient time, please call our toll-free number, 1-888-311-1819, weekdays between 9:00 a.m. and 5:30 p.m. Eastern Time.

You may also visit the PATH Study website at www.pathstudyinfo.nih.gov.

If you have a smartphone, you can scan the QR code to visit the website.



#### **Contact Information**

If you want more information about this study or to schedule an appointment at a convenient time, please call our toll-free number, 1-888-311-1819, weekdays between 9:00 a.m. and 5:30 p.m. Eastern Time.

You may also visit the PATH Study website at www.pathstudyinfo.nih.gov.

If you have a smartphone, you can scan the QR code to visit the website.





A collaboration between the NIH and FDA



A collaboration between the NIH and FDA



A collaboration between the NIH and FDA



A collaboration between the NIH and FDA

# Sorry I Missed You!

Hello

I visited today to talk with you about the
Population Assessment of Tobacco and
Health (PATH) Study. This study will look
at tobacco use and how it may affect the
health of people in the United States. It wil
include both people who use tobacco and
those who don't. This study is being con-
ducted by Westat for the National Institutes
of Health (NIH), in partnership with the

Food and Drug Administration (FDA). I'm

sorry that I didn't find you at home. In the

next few days, I'll try to contact you again.

Thank you for your cooperation.

Sincerely,

Printed Name

Date

Sorry I Missed You!

Hello			

I visited today to talk with you about the Population Assessment of Tobacco and Health (PATH) Study. This study will look at tobacco use and how it may affect the health of people in the United States. It will include both people who use tobacco and those who don't. This study is being conducted by Westat for the National Institutes of Health (NIH), in partnership with the Food and Drug Administration (FDA). I'm sorry that I didn't find you at home. In the next few days, I'll try to contact you again.

Thank you for your cooperation.

Sincerely,

Printed Name

Date

Over

11 es n

Over

Sincerely,

Printed Name

Date

# Sorry I Missed You!

Iello				

I visited today to talk with you about the Population Assessment of Tobacco and Health (PATH) Study. This study will look at tobacco use and how it may affect the health of people in the United States. It will include both people who use tobacco and those who don't. This study is being conducted by Westat for the National Institutes of Health (NIH), in partnership with the Food and Drug Administration (FDA). I'm sorry that I didn't find you at home. In the next few days, I'll try to contact you again.

Thank you for your cooperation.

Over

# Sorry I Missed You!

Hello		

I visited today to talk with you about the Population Assessment of Tobacco and Health (PATH) Study. This study will look at tobacco use and how it may affect the health of people in the United States. It will include both people who use tobacco and those who don't. This study is being conducted by Westat for the National Institutes of Health (NIH), in partnership with the Food and Drug Administration (FDA). I'm sorry that I didn't find you at home. In the next few days, I'll try to contact you again.

Thank you for your cooperation.

Sincerely,

Printed Name

Date

Over



A collaboration between the NIH and FDA



A collaboration between the NIH and FDA



A collaboration between the NIH and FDA



A collaboration between the NIH and FDA

### **Contact Information**

If you want more information about this study or to schedule an appointment at a convenient time, please call our toll-free number, 1-888-311-1819, weekdays between 9:00 a.m. and 5:30 p.m. Eastern Time.

You may also visit the PATH Study website at www.pathstudyinfo.nih.gov

If you have a smartphone, you can scan the QR code below to visit the website.

### **Contact Information**

If you want more information about this study or to schedule an appointment at a convenient time, please call our toll-free number, 1-888-311-1819, weekdays between 9:00 a.m. and 5:30 p.m. Eastern Time.

You may also visit the PATH Study website

If you have a smartphone, you can scan

### **Contact Information**

If you want more information about this study or to schedule an appointment at a convenient time, please call our toll-free number, 1-888-311-1819, weekdays between 9:00 a.m. and 5:30 p.m. Eastern Time.

You may also visit the PATH Study website at www.pathstudyinfo.nih.gov

If you have a smartphone, you can scan the QR code below to visit the website.

## **Contact Information**

If you want more information about this study or to schedule an appointment at a convenient time, please call our toll-free number, 1-888-311-1819, weekdays between 9:00 a.m. and 5:30 p.m. Eastern Time.

You may also visit the PATH Study website at www.pathstudyinfo.nih.gov

If you have a smartphone, you can scan the QR code below to visit the website.






at www.pathstudyinfo.nih.gov

the QR code below to visit the website.





A collaboration between the NIH and FDA



### < < FName > > < < LName > >

< < Signature > >

Expires: 9-30-2017

Issued by: Westat Project Director, David Maklan, Ph.D. 1-888-311-1819 · www.pathstudyinfo.nih.gov

To reach the PATH Support Desk, field staff should call

1-855-811-7284







#### To Whom It May Concern:

The bearer of this letter, [INTERVIEWER NAME], is a professionally trained interviewer who works for Westat, an independent research firm. Westat is conducting the Population Assessment of Tobacco and Health (PATH) Study. This study is sponsored by the National Institutes of Health (NIH), in partnership with the Food and Drug Administration (FDA). The study will look at tobacco use and how it may affect the health of people in the United States. What we learn will help improve the health of millions of Americans.

About 47,000 individuals will be asked to participate in this study. The study will include people who use tobacco and those who don't.

The interviewer named in this letter is doing interviews for the PATH Study. He or she carries a Westat identification badge. The interviewer needs to speak to someone at the selected address and other addresses in the area.

If you have any questions about the study or this interviewer's role, call Westat's toll-free number, 1-888-311-1819, weekdays between 9:00 a.m. and 5:30 p.m. Eastern Time. You can also visit the PATH Study website at www.pathstudyinfo.nih.gov (if you have a smartphone, you can scan the QR code below to visit the website).

Thank you in advance for your cooperation.

Sincerely,

Kevin P. Conway, Ph.D.

PATH Study, NIH Project Officer



#### RS7b-A - Refusal Conversion Letter: Too Busy - Adult

«MailDate» «Name» «ADDR1» «CITY», «ST» «ZIP»

Dear «Name»,

Recently, you spoke with one of our interviewers about the Population Assessment of Tobacco and Health (PATH) Study. Our interviewer said that you were too busy to participate. As the PATH Study Survey Director, I want to ask you personally to think about it again.

I understand that you are busy and have many demands on your time and energy. But doing an interview for the PATH Study is very important to our Nation's health. You can help researchers understand why and how Americans are using – or not using – different types of tobacco products (not just cigarettes) and how use affects health. Whether or not you use tobacco, you can make a difference by doing an interview.

I have asked a PATH Study interviewer to contact you again to set up an interview. It should only take about an hour. We can do it when it is convenient for you. We will offer you \$35 as a thank you for participating.

If you want to ask questions or set up an interview, please call our toll-free number, **1-888-311-1819**, weekdays between 9:00 a.m. and 9:00 p.m. Eastern Time. To find out more about the PATH Study, visit our website at <a href="www.pathstudyinfo.nih.gov">www.pathstudyinfo.nih.gov</a>. If you have a smartphone, you can scan the QR code below to visit the website.

Thank you in advance for your help.

Sincerely,

Tammy Cook PATH Study Survey Director



#### RS7b-E - Refusal Conversion Letter: Too Busy - Emancipated Youth

«MailDate» «Name» «ADDR1» «CITY», «ST» «ZIP»

Dear «Name»,

Recently, you spoke with one of our interviewers about the Population Assessment of Tobacco and Health (PATH) Study. Our interviewer said that you were too busy to participate. As the PATH Study Survey Director, I want to ask you personally to think about it again.

I understand that you are busy and have many demands on your time and energy. But doing an interview for the PATH Study is very important to our Nation's health. You can help researchers understand why and how Americans are using – or not using – different types of tobacco products (not just cigarettes) and how use affects health. Whether or not you use tobacco, you can make a difference by doing an interview.

I have asked a PATH Study interviewer to contact you again to set up an interview. It should only take about an hour. We can do it when it is convenient for you. We will offer you \$25 as a thank you for participating.

If you want to ask questions or set up an interview, please call our toll-free number, **1-888-311-1819**, weekdays between 9:00 a.m. and 9:00 p.m. Eastern Time. To find out more about the PATH Study, visit our website at <a href="www.pathstudyinfo.nih.gov">www.pathstudyinfo.nih.gov</a>. If you have a smartphone, you can scan the QR code below to visit the website.

Thank you in advance for your help.

Sincerely,

Tammy Cook PATH Study Survey Director



#### RS7b-P - Refusal Conversion Letter: Too Busy - Parent

«MailDate» «Name» «ADDR1» «CITY», «ST» «ZIP»

Dear «Name»,

Recently, you spoke with one of our interviewers about the Population Assessment of Tobacco and Health (PATH) Study. Our interviewer let us know you were too busy to participate this year with your child. As the PATH Study Survey Director, I want to ask you personally to think about it again.

I understand that you are busy and have many demands on your time and energy. But doing an interview for the PATH Study is very important to our Nation's health. You can help researchers understand why and how Americans are using – or not using – different types of tobacco products (not just cigarettes) and how use affects health. Whether or not you use tobacco, you and your child can make a difference by doing an interview.

I have asked a PATH Study interviewer to contact you again to set up an interview. It should only take about an hour. We can do it when it is convenient for you. We will offer your child \$25 as a thank you for completing the interview. We will offer you \$10 as a thank you for participating.

If you want to ask questions or set up an interview, please call our toll-free number, **1-888-311-1819**, weekdays between 9:00 a.m. and 9:00 p.m. Eastern Time. To find out more about the PATH Study, visit our website at <a href="www.pathstudyinfo.nih.gov">www.pathstudyinfo.nih.gov</a>. If you have a smartphone, you can scan the QR code below to visit the website.

Thank you in advance for your help.

Sincerely,

Tammy Cook PATH Study Survey Director



#### RS7b-E - Refusal Conversion Letter: Too Busy - Emancipated Youth Turning Adult

«MailDate» «Name» «ADDR1» «CITY», «ST» «ZIP»

Dear «Name»,

Recently, you spoke with one of our interviewers about the Population Assessment of Tobacco and Health (PATH) Study. Our interviewer said that you were too busy to participate. As the PATH Study Survey Director, I want to ask you personally to think about it again.

I understand that you are busy and have many demands on your time and energy. But doing an interview for the PATH Study is very important to our Nation's health. You can help researchers understand why and how Americans are using – or not using – different types of tobacco products (not just cigarettes) and how use affects health. Whether or not you use tobacco, you can make a difference by doing an interview.

I have asked a PATH Study interviewer to contact you again to set up an interview. Because you are now 18 years old, you are eligible to participate in the Study as an adult. The visit should take between 40 and 90 minutes. **We can do it when it is convenient for you. We will offer you up to \$85** as thank you for fully participating in two home visits. I have enclosed a study brochure to help answer your questions.

If you want to ask questions or set up an interview, please call our toll-free number, **1-888-311-1819**, weekdays between 9:00 a.m. and 9:00 p.m. Eastern Time. To find out more about the PATH Study, visit our website at <a href="https://www.pathstudyinfo.nih.gov">www.pathstudyinfo.nih.gov</a>. If you have a smartphone, you can scan the QR code below to visit the website.

Thank you in advance for your help.

Sincerely,

Tammy Cook PATH Study Survey Director



#### RS7f-A Refusal Conversion Letter: General - Adult

«MailDate» «Name» «Addr1» «City», «ST» «ZIP»

Dear «Name»,

Recently, you spoke with one of our interviewers about the Population Assessment of Tobacco and Health (PATH) Study. Our interviewer said that, although you agreed to be interviewed last year, you do not want to have the follow-up visit this year. As the PATH Study Survey Director, I want to ask you personally to think about it again.

I understand how busy people are these days. But, by doing the follow-up interview for the PATH Study, you can help researchers understand why and how Americans are using – or not using – different types of tobacco products (not just cigarettes) and how use affects health. Whether or not you use tobacco, you can make a difference by doing another interview.

I have asked a PATH Study interviewer to contact you again to set up the interview. It should only take about an hour. We can do it when it is convenient for you. We will offer you \$35 as a thank you for participating.

If you want to ask questions or set up an interview, please call our toll-free number, **1-888-311-1819**, weekdays between 9:00 a.m. and 9:00 p.m. Eastern Time. To find out more about the PATH Study, visit our website at <a href="https://www.pathstudyinfo.nih.gov">www.pathstudyinfo.nih.gov</a>. If you have a smartphone, you can scan the QR code below to visit the website.

Thank you in advance for your help.

Sincerely,

Tammy Cook PATH Study Survey Director

The National Institutes of Health (NIH), in partnership with the Food and Drug Administration (FDA), is sponsoring the PATH Study.



#### RS7f-E Refusal Conversion Letter: General – Emancipated Youth

«MailDate» «Name» «Addr1» «City», «ST» «ZIP»

Dear «Name»,

Recently, you spoke with one of our interviewers about the Population Assessment of Tobacco and Health (PATH) Study. Our interviewer said that, although you agreed to be interviewed last year, you do not want to have the follow-up visit this year.. As the PATH Study Survey Director, I want to ask you personally to think about it again.

I understand how busy people are these days. But, by doing the follow-up interview for the PATH Study, you can help researchers understand why and how Americans are using – or not using – different types of tobacco products (not just cigarettes) and how use affects health. Whether or not you use tobacco, you can make a difference by doing the interview.

I have asked a PATH Study interviewer to contact you again to set up the interview. It should take about an hour. We can do it when it is convenient for you. We will offer you \$25 as a thank you for participating.

If you want to ask questions or set up an interview, please call our toll-free number, **1-888-311-1819**, weekdays between 9:00 a.m. and 9:00 p.m. Eastern Time. To find out more about the PATH Study, visit our website at <a href="https://www.pathstudyinfo.nih.gov">www.pathstudyinfo.nih.gov</a>. If you have a smartphone, you can scan the QR code below to visit the website.

Thank you in advance for your help.

Sincerely,

Tammy Cook PATH Study Survey Director

The National Institutes of Health (NIH), in partnership with the Food and Drug Administration (FDA), is sponsoring the PATH Study.



#### RS7f-P Refusal Conversion Letter: General - Parent

«Parent FName LName» «Addr1» «City», «ST» «ZIP»

Dear «Parent FName LName>>,

Recently, you spoke with one of our interviewers about the Population Assessment of Tobacco and Health (PATH) Study. Our interviewer said that, although you and your child agreed to the interview last year, you do not want to have the follow-up visit this year. As the PATH Study Survey Director, I want to ask you personally to think about it again.

I understand how busy people are these days. But, by doing the follow-up interview for the PATH Study, you both can help researchers understand why and how Americans are using – or not using – different types of tobacco products (not just cigarettes) and how use affects health. Whether or not you use tobacco, you can make a difference by doing another interview.

I have asked a PATH Study interviewer to contact you again to set up the interview. It should take about an an hour. We can do it when it is convenient for you and your child. We will offer your child \$25 as a thank you for completing an interview. We will offer you \$10 as a thank you for participating.

If you want to ask questions or set up an interview, please call our toll-free number, **1-888-311-1819**, weekdays between 9:00 a.m. and 9:00 p.m. Eastern Time. To find out more about the PATH Study, visit our website at <a href="https://www.pathstudyinfo.nih.gov">www.pathstudyinfo.nih.gov</a>. If you have a smartphone, you can scan the QR code below to visit the website.

Thank you in advance for your help.

Sincerely,

Tammy Cook PATH Study Survey Director

The National Institutes of Health (NIH), in partnership with the Food and Drug Administration (FDA), is sponsoring the PATH Study.



#### RS7f-T Refusal Conversion Letter: General – Emancipated Youth Turning Adult

«MailDate» «Name» «Addr1» «City», «ST» «ZIP»

Dear «Name»,

Recently, you spoke with one of our interviewers about the Population Assessment of Tobacco and Health (PATH) Study. Our interviewer said that you did not want to continue in the Study a second year. As the PATH Study Survey Director, I want to ask you personally to think about it again.

I understand how busy people are these days. But, by doing a follow-up interview for the PATH Study, you can help researchers understand why and how Americans are using – or not using – different types of tobacco products (not just cigarettes) and how use affects health. Whether or not you use tobacco, you can make a difference by doing another interview

I have asked a PATH Study interviewer to contact you again to set up the interview for this year. Because you are now 18 years old, you can participate in the Study as an adult. Your interview should take about an hour and a half. We can do it when it is convenient for you. The PATH Study will offer you up to \$85 as a thank you for participating.

If you want to ask questions or set up an interview, please call our toll-free number, **1-888-311-1819**, weekdays between 9:00 a.m. and 9:00 p.m. Eastern Time. To find out more about the PATH Study, visit our website at <a href="https://www.pathstudyinfo.nih.gov">www.pathstudyinfo.nih.gov</a>. If you have a smartphone, you can scan the QR code below to visit the website.

Thank you in advance for your help.

Sincerely,

Tammy Cook PATH Study Survey Director

The National Institutes of Health (NIH), in partnership with the Food and Drug Administration (FDA), is sponsoring the PATH Study.



#### RS7g-A Refusal Conversion Letter: Worried about Confidentiality - Adult

«MailDate» «Name» «Addr1» «City», «ST» «ZIP»

Dear «Name»,

Recently, you spoke with one of our interviewers about the Population Assessment of Tobacco and Health (PATH) Study. Our interviewer said that you had concerns about the privacy of your information.

As the PATH Study Survey Director, I am writing to you personally to let you know that **we are totally committed to protecting your information.** Here are some of the things we do to protect you.

- We do not link your answers to your name, address, or any other information that can identify you. For example, if I were in the Study, none of my answers would have my name on them. Instead, they would have a number, such as 0021.
- We combine your answers with answers given by thousands of others. Study reports will show only totals of combined answers. **Reports from the Study will not say anything about individual people.**
- All researchers must sign a written pledge to protect your confidentiality. Anyone who violates your privacy could lose their job and get in trouble with the law.
- The Study has a **Certificate of Confidentiality** from the U.S. Department of Health and Human Services. This means that no authority can force us to share your information. Your interviewer has a copy of this certificate and can show it to you.
- You may change your mind about being in the Study and leave at any time. Also, you may refuse to answer any question even if you've agreed to be in the Study.

I have asked a PATH Study interviewer to contact you again to set up a time for an interview. It should take about an hour. We can do it when it is convenient for you. We will offer you \$35 as a thank you for your participation.

If you want to ask questions or set up an interview, please call our toll-free number, **1-888-311-1819**, weekdays between 9:00 a.m. and 9:00 p.m. Eastern Time. To find out more about the PATH Study, visit our website at <a href="www.pathstudyinfo.nih.gov">www.pathstudyinfo.nih.gov</a>. If you have a smartphone, you can scan the QR code below to visit the website.

Thank you in advance for your help.

Sincerely,



www.pathstudyinfo.nih.gov

Tammy Cook PATH Study Survey Director

#### RS7g-E Refusal Conversion Letter: Worried about Confidentiality - Emancipated Youth

«MailDate» «Name» «Addr1» «City», «ST» «ZIP»

Dear «Name»,

Recently, you spoke with one of our interviewers about the Population Assessment of Tobacco and Health (PATH) Study. Our interviewer said that you had concerns about the privacy of your information.

As the PATH Study Survey Director, I am writing to you personally to let you know that **we are totally committed to protecting your information.** Here are some of the things we do to protect you.

- We do not link your answers to your name, address, or any other information that can identify you. For example, if I were in the Study, none of my answers would have my name on them. Instead, they would have a number, such as 0021.
- We combine your answers with answers given by thousands of others. Study reports will show only totals of combined answers. Reports from the Study will not say anything about individual people.
- All researchers must sign a written pledge to protect your confidentiality. Anyone who violates your privacy could lose their job and get in trouble with the law.
- The study has a **Certificate of Confidentiality** from the U.S. Department of Health and Human Services. This means that no authority can force us to share your information. The interviewer has a copy of this certificate and can show it to you.
- You may change your mind about being in the Study and leave at any time. Also, you may refuse to answer any question even if you have agreed to be in the Study.

I have asked a PATH Study interviewer to contact you again to set up a time for an interview. It should take about an hour. We can do it when it is convenient for you. We will offer you \$25 as a thank you for participating.

If you want to ask questions or set up an interview, please call our toll-free number, **1-888-311-1819**, weekdays between 9:00 a.m. and 9:00 p.m. Eastern Time. To find out more about the PATH Study, visit our website at <a href="https://www.pathstudyinfo.nih.gov">www.pathstudyinfo.nih.gov</a>. If you have a smartphone, you can scan the QR code below to visit the website.

Thank you in advance for your help.

Sincerely,

Tammy Cook

PATH Study Survey Director

www.pathstudyinfo.nih.gov
The National Institutes of Health (NIH), in partnership with the Food and Drug Administration (FDA), is sponsoring the PATH Study.

#### RS7g-P Refusal Conversion Letter: Worried about Confidentiality - Parent

«MailDate»
«Name»

«Addr1»

«City», «ST» «ZIP»

Dear «Name»,

Recently, you spoke with one of our interviewers about the Population Assessment of Tobacco and Health (PATH) Study. Our interviewer said that you had concerns about the privacy of your information and your child's information.

As the PATH Study Survey Director, I am writing to you personally to let you know that **we are totally committed to protecting your information and your child's.** Here are some of the things we do to protect you.

- We do not link your answers or your child's answers to your names, address, or any other information that can identify you. For example, if I were in the Study, none of my answers would have my name on them. Instead, they would have a number, such as 0021.
- We combine your answers and your child's answers with answers given by thousands of others. Study reports will show only totals of combined answers. Reports from the Study will not say anything about individual people.
- All researchers must sign a written pledge to protect your confidentiality. Anyone who violates your privacy or your child's privacy could lose their job and get in trouble with the law.
- The Study has a **Certificate of Confidentiality** from the U.S. Department of Health and Human Services. This means that no authority can force us to share your information. Your interviewer has a copy of this certificate and can show it to you.
- You and your child may change your minds about being in the Study and leave at any time. Also, you and your child may refuse to answer any question even if you've agreed to be in the Study.

I have asked a PATH Study interviewer to contact you again to set up a time for an interview. It should take about an hour. We can do it when it's convenient for you and your child. We will offer your child \$25 as a thank you for completing the interview. We will offer you \$10 as a thank you for participating.

If you want to ask questions or set up an interview, please call our toll-free number, **1-888-311-1819**, weekdays between 9:00 a.m. and 9:00 p.m. Eastern Time. To find out more about the PATH Study, visit our website at <a href="https://www.pathstudyinfo.nih.gov">www.pathstudyinfo.nih.gov</a>. If you have a smartphone, you can scan the QR code below to visit the website.

Thank you in advance for your help.

Sincerely,

Tammy Cook PATH Study Survey Director www.pathstudyinfo.nih.gov

# RS7g-T - Refusal Conversion Letter: Worried about Confidentiality – Emancipated Youth Turning Adult

«MailDate» «Name» «Addr1» «City», «ST» «ZIP»

Dear «Name»,

Recently, you spoke with one of our interviewers about the Population Assessment of Tobacco and Health (PATH) Study. Our interviewer said that you had concerns about the privacy of your information.

As the PATH Study Survey Director, I am writing to you personally to let you know that **we** are totally committed to protecting your information. Here are some of the things we do to protect you.

- We do not link your answers to your name, address, or any other information that can identify you. For example, if I were in the Study, none of my answers would have my name on them. Instead, they would have a number, such as 0021.
- We combine your answers with answers given by thousands of others. Study reports will show only totals of combined answers. **Reports from the study won't say anything about individual people.**
- All researchers must sign a written pledge to protect your confidentiality. Anyone who violates your privacy could lose their job and get in trouble with the law.
- The Study has a **Certificate of Confidentiality** from the U.S. Department of Health and Human Services. This means that no authority can force us to share your information. Your interviewer has a copy of this certificate and can show it to you.
- You can change your mind about being in the Study and leave at any time. Also, you may refuse to answer any question even if you have agreed to be in the Study.

I have asked a PATH Study interviewer to contact you again to set up a time for an interview. Because you are now 18 years old, you can participate in the Study as an adult. The interview should take about an hour and a half. **We can do it when it is convenient for you. We will offer you up to \$85 as a** thank you for fully participating in two home visits. I have enclosed a Study brochure to help answer your questions.

If you want to ask questions or set up an interview, please call our toll-free number, **1-888-311-1819**, weekdays between 9:00 a.m. and 9:00 p.m. Eastern Time. To find out more about the PATH Study, visit our website at <a href="www.pathstudyinfo.nih.gov">www.pathstudyinfo.nih.gov</a>. If you have a smartphone, you can scan the QR code below to visit the website.

Thank you in advance for your help.

Sincerely,

www.pathstudyinfo.nih.gov

Tammy Cook

PATH Study Survey Director

#### RS7h-A Refusal Conversion Letter: Max Calls - Adult

«MailDate» «Name» «Addr1» «City», «ST» «ZIP»

Dear «Name»,

One of our interviewers has been trying to contact you about the Population Assessment of Tobacco and Health (PATH) Study. The PATH Study is an important study of tobacco use and health. We would like you to continue being in it. As the PATH Study Survey Director, I am writing to ask you personally to think about it again,

I understand how busy people are these days. But, by doing a follow-up interview for the PATH Study, you can help researchers understand why and how Americans are using – or not using – different types of tobacco products (not just cigarettes) and how use affects health. Whether or not you use tobacco, you can make a difference by doing another interview.

I have asked a PATH Study interviewer to contact you again to set up the second year's interview. It should take about an hour. We can do it when it is convenient for you. We will offer you \$35 as a thank you for participating.

If you want to ask questions or set up an interview, please call our toll-free number, **1-888-311-1819**, weekdays between 9:00 a.m. and 9:00 p.m. Eastern Time. To find out more about the PATH Study, visit our website at <a href="www.pathstudyinfo.nih.gov">www.pathstudyinfo.nih.gov</a>. If you have a smartphone, you can scan the QR code below to visit the website.

Thank you in advance for your help.

Sincerely,

Tammy Cook PATH Study Survey Director

The National Institutes of Health (NIH), in partnership with the Food and Drug Administration (FDA), is sponsoring the PATH Study.



#### RS7h-E Refusal Conversion Letter: Max Calls – Emancipated Youth

«MailDate» «Name» «Addr1» «City», «ST» «ZIP»

Dear «Name»,

One of our interviewers has been trying to contact you about the Population Assessment of Tobacco and Health (PATH) Study. The PATH Study is an important Study of tobacco use and health. We would like you to continue being in it. As the PATH Study Survey Director, I am writing to ask you personally to think about it again.

I understand how busy people are these days. But, by doing a follow-up interview for the PATH Study, you can help researchers understand why and how Americans are using – or not using – different types of tobacco products (not just cigarettes) and how use affects health. Whether or not you use tobacco, you can make a difference by doing another interview.

I have asked a PATH Study interviewer to contact you again to set up the second year's interview. It should take about an hour. We can do it when it's convenient for you. We will offer you \$25 as a thank you for participating.

If you want to ask questions or set up an interview, please call our toll-free number, **1-888-311-1819**, weekdays between 9:00 a.m. and 9:00 p.m. Eastern Time. To find out more about the PATH Study, visit our website at <a href="https://www.pathstudyinfo.nih.gov">www.pathstudyinfo.nih.gov</a>. If you have a smartphone, you can scan the QR code below to visit the website.

Thank you in advance for your help.

Sincerely,

Tammy Cook PATH Study Survey Director

The National Institutes of Health (NIH), in partnership with the Food and Drug Administration (FDA), is sponsoring the PATH Study.



#### RS7h-P Refusal Conversion Letter: Max Calls - Parent

«MailDate» «Name» «Addr1» «City», «ST» «ZIP»

Dear «Name»,

One of our interviewers has been trying to contact you about the Population Assessment of Tobacco and Health (PATH) Study. The PATH Study is an important Study of tobacco use and health. We would like you and your child to continue being in it. As the PATH Study Survey Director, I am writing to ask you personally to think about it again.

I understand how busy people are these days. But, by doing an interview for the PATH Study, you can help researchers understand why and how Americans are using – or not using – different types of tobacco products (not just cigarettes) and how use affects health. Whether or not you use tobacco, you can make a difference by doing an interview.

I have asked a PATH Study interviewer to contact you again to set up the second year's interview. It should take about an hour. We can do it when it is convenient for you and your child. We will offer your child \$25 as a thank you for completing the interview. We'll offer you \$10 as a thank you for participating.

If you want to ask questions or set up an interview, please call our toll-free number, **1-888-311-1819**, weekdays between 9:00 a.m. and 9:00 p.m. Eastern Time. To find out more about the PATH Study, visit our website at <a href="https://www.pathstudyinfo.nih.gov">www.pathstudyinfo.nih.gov</a>. If you have a smartphone, you can scan the QR code below to visit the website.

Thank you in advance for your help.

Sincerely,

Tammy Cook PATH Study Survey Director

The National Institutes of Health (NIH), in partnership with the Food and Drug Administration (FDA), is sponsoring the PATH Study.



#### RS7h-T Refusal Conversion Letter: Max Calls – Emancipated Youth Turning Adult

«MailDate» «Name» «Addr1» «City», «ST» «ZIP»

Dear «Name»,

One of our interviewers has been trying to contact you about the Population Assessment of Tobacco and Health (PATH) Study. The PATH Study is an important Study of tobacco use and health. We would like you to continue being in it. As the PATH Study Survey Director, I am writing to ask you personally to think about it again.

I understand how busy people are these days. But, but by doing a follow-up interview for the PATH Study, you can help researchers understand why and how Americans are using – or not using – different types of tobacco products (not just cigarettes) and how use affects health. Whether or not you use tobacco, you can make a difference by doing an interview.

I have asked a PATH Study interviewer to contact you again to set up the second year's interview. Because you are now 18 years old, you can participate in the Study as an adult. The interview should take about an hour and a half. **We can do it when it is convenient for you. The PATH Study will offer you up to \$85** as a thank you for participating in two home visits. I have enclosed a Study brochure to help answer your questions.

If you want to ask questions or set up an interview, please call our toll-free number, **1-888-311-1819**, weekdays between 9:00 a.m. and 9:00 p.m. Eastern Time. To find out more about the PATH Study, visit our website at <a href="www.pathstudyinfo.nih.gov">www.pathstudyinfo.nih.gov</a>. If you have a smartphone, you can scan the QR code below to visit the website.

Thank you in advance for your help.

Sincerely,

Tammy Cook PATH Study Survey Director

The National Institutes of Health (NIH), in partnership with the Food and Drug Administration (FDA), is sponsoring the PATH Study.

#### RS7i-A Refusal Conversion Letter: Non-User - Adult

«MailDate» «Name» «Addr1» «City», «ST» «ZIP»

Dear «Name»,

Recently, you spoke with one of our interviewers about the Population Assessment of Tobacco and Health (PATH) Study. Our interviewer said that you were uncertain about begin in the Study because you do not use tobacco. As the PATH Study Survey Director, I want to ask you personally to think about it again.

We need to get information from people who do not use tobacco, as well as those who do. Having you in the Study would help us learn more about tobacco use in America. You will be performing an important public service if do an interview.

I have asked a PATH Study interviewer to contact you again to arrange a time for an interview. It should take about an hour. We can do it when it is convenient for you. We will offer you \$35 as a thank you for participating.

If you want to ask questions or set up an interview, please call our toll-free number, **1-888-311-1819**, weekdays between 9:00 a.m. and 9:00 p.m. Eastern Time. To find out more about the PATH Study, visit our website at <a href="https://www.pathstudyinfo.nih.gov">www.pathstudyinfo.nih.gov</a>. If you have a smartphone, you can scan the QR code below to visit the website.

Thank you in advance for your help.

Sincerely,

Tammy Cook PATH Study Survey Director

The National Institutes of Health (NIH), in partnership with the Food and Drug Administration (FDA), is sponsoring this important study of tobacco use and its effects on the health of all Americans.



#### RS7i-E Refusal Conversion Letter: Non-User – Emancipated Youth

«MailDate» «Name» «Addr1» «City», «ST» «ZIP»

Dear «Name»,

Recently, you spoke with one of our interviewers about the Population Assessment of Tobacco and Health (PATH) Study. Our interviewer said that you are uncertain about being in the Study because you do not use tobacco. As the PATH Study Survey Director, I want to ask you personally to think about it again.

We need to get information from people who do not use tobacco, as well as those who do. Having you in the Study would help us learn more about tobacco use in America. You will be performing an important public service if you do an interview.

I have asked a PATH Study interviewer to contact you again to set up an interview. It should take about an hour. We can do it when it is convenient for you. We will offer you \$25 as a thank you for participating.

If you want to ask questions or schedule an interview, please call our toll-free number, **1-888-311-1819**, weekdays between 9:00 a.m. and 9:00 p.m. Eastern Time. To find out more about the PATH Study, visit our website at <a href="www.pathstudyinfo.nih.gov">www.pathstudyinfo.nih.gov</a>. If you have a smartphone, you can scan the QR code below to visit the website.

Thank you in advance for your help.

Sincerely,

Tammy Cook PATH Study Survey Director

The National Institutes of Health (NIH), in partnership with the Food and Drug Administration (FDA), is sponsoring the PATH Study.



#### RS7i-P Refusal Conversion Letter: Non-User - Parent

«MailDate» «Name» «Addr1» «City», «ST» «ZIP»

Dear «Name»,

Recently, you spoke with one of our interviewers about the Population Assessment of Tobacco and Health (PATH) Study. Our interviewer said that you and your child are uncertain about being in the Study because you do not use tobacco. As the PATH Study Survey Director, I want to ask you personally to think about it again.

We need to get information from people who do not use tobacco, as well as those who do. Having you and your child in the Study would help us learn more about tobacco use in America. You and your child will be performing an important public service if you do an interview.

I have asked a PATH Study interviewer to contact you again to set up an interview. It should take about an hour. We can do it when it is convenient for you and your child. We will offer you child \$25 as a thank you for completing the interview. We will offer you \$10 as a thank you for participating.

If you want to ask questions or set up an interview, please call our toll-free number, **1-888-311-1819**, weekdays between 9:00 a.m. and 9:00 p.m. Eastern Time. To find out more about the PATH Study, visit our website at <a href="https://www.pathstudyinfo.nih.gov">www.pathstudyinfo.nih.gov</a>. If you have a smartphone, you can scan the QR code below to visit the website.

Thank you in advance for your help.

Sincerely,

Tammy Cook PATH Study Survey Director

The National Institutes of Health (NIH), in partnership with the Food and Drug Administration (FDA), is sponsoring the PATH Study.

#### RS7i-T - Refusal Conversion Letter: Non-User - Emancipated Youth Turning Adult

«MailDate» «Addr1» «City», «ST» «ZIP»

Dear «Name»,

Recently, you spoke with one of our interviewers about the Population Assessment of Tobacco and Health (PATH) Study. Our interviewer said that you were uncertain about being in the Study because you do not use tobacco. As the PATH Study Survey Director, I want to ask you personally to think about it again.

We need to get information from people who do not use tobacco, as well as those who do. Having you in the Study would help us learn more about tobacco use in America. You will be performing an important public service if you do an interview.

I have asked a PATH Study interviewer to contact you again to set up an interview. Because you are now 18 years old, you can participate in the Study as an adult. The interview should take about an hour and a half. **We can do it when it is convenient for you. We will offer you up to \$85** as a thank you for fully participating in two home visits. I have enclosed a study brochure to help answer your questions.

If you want to ask questions or set up an interview, please call our toll-free number, **1-888-311-1819**, weekdays between 9:00 a.m. and 9:00 p.m. Eastern Time. To find out more about the PATH Study, visit our website at <a href="www.pathstudyinfo.nih.gov">www.pathstudyinfo.nih.gov</a>. If you have a smartphone, you can scan the QR code below to visit the website.

Thank you in advance for your help.

Sincerely,

Tammy Cook PATH Study Survey Director

The National Institutes of Health (NIH), in partnership with the Food and Drug Administration (FDA), is sponsoring the PATH Study.



<Name of Community>
Attn: Community Management
<Address>
<Address>

<<DCNTextReadableBarcode>>

Dear Management,

I am writing to request your help with an important study, the Population Assessment of Tobacco and Health (PATH). The **National Institutes of Health (NIH), in partnership with the Food and Drug Administration (FDA)**, is sponsoring this study of tobacco use and its effects on the health of all Americans. We are conducting the second set of annual visits to participants for the study under Public Law 11-31 of the 111<sup>th</sup> Congress, the Family Smoking Prevention and Tobacco Control Act (FSPTCA). Researchers and policymakers will use the information collected in the PATH Study to help improve the Nation's health.

Several addresses in the community or building you manage were selected last year, and the residents agreed to participate in the PATH Study. The study goes for several years, and each year the participants have a follow-up visit. We are now contacting participants to schedule their annual interview. We are not soliciting or selling anything.

I am requesting your permission to allow our interviewer to enter <Name of Community> to speak with residents who are participants in the PATH Study. We recognize that you have responsibility for security. Our interviewers wear photo ID badges and are trained on privacy, confidentiality, and ethical practices in research. We monitor them closely. They carry a Certificate of Confidentiality from the U.S. Department of Health and Human Services and can show this to you. We respectfully ask that you give the residents the opportunity to have their follow-up visit.

If you have questions, or to discuss arrangements for our interviewer to contact the selected addresses in <Name of Community>, please call our toll-free number, **1-888-311-1819**, weekdays between 9:00 a.m. and 5:30 p.m. Eastern Time. You can also visit our website at <a href="https://www.pathstudyinfo.nih.gov">www.pathstudyinfo.nih.gov</a> (if you have a smartphone, you can scan the QR code below to visit the website).

On behalf of the PATH Study, thank you in advance for your help.

Sincerely,

Tammy Cook PATH Study Survey Director

RS7k\_V1

#### RS7m-A Refusal Conversion Letter: Anti Survey - Adult

«MailDate» «Name» «Addr1» «City», «ST» «ZIP»

Dear «Name»,

Recently, you spoke with one of our interviewers about your follow-up visit for the Population Assessment of Tobacco and Health (PATH) Study. Our interviewer said that you have changed your mind about participating in this survey. As the PATH Study Survey Director, I am asking you personally to reconsider.

The PATH Study is very important to our Nation's health. Whether or not you use tobacco, you will be performing an important public service if you do another interview.

The results from the PATH Study will be better if you continue to be in it. We chose you last year to represent thousands of other people like you. By doing the follow-up interview, you will be helping researchers understand tobacco use and how it affects Americans' health.

I have asked a PATH Study interviewer to contact you again to set up the interview. It should take about an hour. We can do it when it is convenient for you. We will offer you \$35 as a thank you for participating.

If you want to ask questions or set up an interview, please call our toll-free number, **1-888-311-1819**, weekdays between 9:00 a.m. and 9:00 p.m. Eastern Time. To find out more about the PATH Study, visit our website at <a href="https://www.pathstudyinfo.nih.gov">www.pathstudyinfo.nih.gov</a>. If you have a smartphone, you can scan the QR code below to visit the website.

Thank you in advance for your help.

Sincerely,

Tammy Cook PATH Study Survey Director

The National Institutes of Health (NIH), in partnership with the Food and Drug Administration (FDA), is sponsoring the PATH Study.



#### RS7m-E Refusal Conversion Letter: Anti Survey – Emancipated Youth

«MailDate» «Name» «Addr1» «City», «ST» «ZIP»

Dear «Name»,

Recently, you spoke with one of our interviewers about your follow-up visit for the Population Assessment of Tobacco and Health (PATH) Study. Our interviewer said that you have changed your mind about participating in this survey. As the PATH Study Survey Director, I am asking you personally to reconsider.

The PATH Study is very important to our Nation's health. Whether or not you use tobacco, you will be performing an important public service if you do another interview.

The results from the PATH Study will be better if you continue to be in it. We chose you last year to represent thousands of other people like you. By doing the follow-up interview, you will be helping researchers understand tobacco use and how it affects Americans' health.

I have asked a PATH Study interviewer to contact you again to set up the interview. It should take about an hour. We can do it when it is convenient for you. We will offer you \$25 as a thank you for participating.

If you want to ask questions or set up an interview, please call our toll-free number, **1-888-311-1819**, weekdays between 9:00 a.m. and 9:00 p.m. Eastern Time. To find out more about the PATH Study, visit our website at <a href="www.pathstudyinfo.nih.gov">www.pathstudyinfo.nih.gov</a>. If you have a smartphone, you can scan the QR code below to visit the website.

Thank you in advance for your help.

Sincerely,

www.pathstudyinfo.nih.gov

Tammy Cook PATH Study Survey Director

### RS7m-P Refusal Letter: Anti Survey--Parent

«MailDate» «Name» «Addr1» «City», «ST» «ZIP»

Dear «Name»,

Recently, you spoke with one of our interviewers about your follow-up visit for the Population Assessment of Tobacco and Health (PATH) Study. Our interviewer said that you and your child have changed your minds about participating in this survey. As the PATH Study Survey Director, I am asking you personally to reconsider.

The PATH Study is very important to our Nation's health. Whether or not you use tobacco, **people in** the study are performing an important public service.

The results from the PATH Study will be better if you and your child continue to be in it. We chose you both last year to represent thousands of other people like you. By doing the follow-up interview, you will be helping researchers understand tobacco use and how it affects Americans' health.

I have asked a PATH Study interviewer to contact you again to set up the interview. It should take about an hour. We can do it when it's convenient for you and your child. We will offer your child \$25 as a thank you for completing the interview. We will offer you \$10 as a thank you for participating.

If you want to ask questions or set up an interview, please call our toll-free number, **1-888-311-1819**, weekdays between 9:00 a.m. and 9:00 p.m. Eastern Time. To find out more about the PATH Study, visit our website at <a href="https://www.pathstudyinfo.nih.gov">www.pathstudyinfo.nih.gov</a>. If you have a smartphone, you can scan the QR code below to visit the website.

On behalf of the PATH Study, thank you in advance for your help.

Sincerely,



www.pathstudyinfo.nih.gov

Tammy Cook PATH Study Survey Director

#### RS7m-T Refusal Conversion Letter: Anti Survey – Emancipated Youth Turning Adult

«MailDate» «Name» «Addr1» «City», «ST» «ZIP»

Dear «Name»,

Recently, you spoke with one of our interviewers about your follow-up visit for the Population Assessment of Tobacco and Health (PATH) Study. Our interviewer said that you have changed your mind about participating in this survey. As the PATH Study Survey Director, I am asking you personally to reconsider.

The PATH Study is very important to our Nation's health. Whether or not you use tobacco, you will be performing an important public service if you do another interview.

The results from the PATH Study will be better if you continue to be in it. We chose you last year to represent thousands of other people like you. By doing the follow-up interview, you will be helping researchers understand tobacco use and how it affects Americans' health.

I have asked a PATH Study interviewer to contact you again to set up the interview. Because you are now 18 years old, you can participate in the Study as an adult. The interview should take about an hour and a half. **We can do it when it is convenient for you. We will offer you up to \$85** as a thank you for fully participating in two home visits. I have enclosed a study brochure to help answer your questions.

If you want to ask questions or set up an interview, please call our toll-free number, **1-888-311-1819**, weekdays between 9:00 a.m. and 9:00 p.m. Eastern Time. To find out more about the PATH Study, visit our website at <a href="https://www.pathstudyinfo.nih.gov">www.pathstudyinfo.nih.gov</a>. If you have a smartphone, you can scan the QR code below to visit the website.

Thank you in advance for your help.

Sincerely,



www.pathstudyinfo.nih.gov

Tammy Cook PATH Study Survey Director

The National Institutes of Health (NIH), in partnership with the Food and Drug Administration (FDA), is sponsoring the PATH Study.



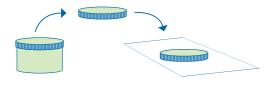
# URINE

#### **Collection Instructions**

#### As part of the PATH study, we ask you to collect a sample of your urine. Please follow these instructions.

- 1 Wash your hands with soap and water.
- 2 Lay the paper towel in the kit on a flat surface. Take the lid off of the collection container and place it on the paper towel. The inside of the lid should be placed face down on the paper towel.

Don't touch the inside of the lid or the inside of the collection container. Don't allow the inside of the lid or the inside of the collection container to come in contact with any part of your body, clothing, or bathroom surfaces.



38208.0513.8954020204

- (3) Urinate directly into the container. Collect all of your urine; don't let any of it go into the toilet unless the container is full.
- 4 Replace the lid on the collection container immediately so that the urine is only briefly exposed to the air.
- (5) Use the paper towel to wipe any urine from the outside of the container.
- (6) Wash your hands with soap and water after collecting the sample.
- 7 Give the collection container back to the interviewer.

If you have any questions, please ask the interviewer. Thank you for providing this sample!



#### **Collection Instructions**

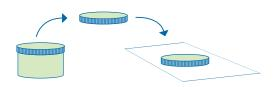
# PATH Population Assessment of Tobacco and Health

A collaboration between the NIH and FDA

#### As part of the PATH study, we ask you to collect a sample of your urine. Please follow these instructions.

- (1) Wash your hands with soap and water.
- 2 Lay the paper towel in the kit on a flat surface. Take the lid off of the collection container and place it on the paper towel. The inside of the lid should be placed face down on the paper towel.

Don't touch the inside of the lid or the inside of the collection container. Don't allow the inside of the lid or the inside of the collection container to come in contact with any part of your body, clothing, or bathroom surfaces.



- (3) Urinate directly into the container. Collect all of your urine; don't let any of it go into the toilet unless the container is full.
- 4 Replace the lid on the collection container immediately so that the urine is only briefly exposed to the air.
- (5) Use the paper towel to wipe any urine from the outside of the container.
- (6) Wash your hands with soap and water after collecting the sample.
- (7) Give the collection container back to the interviewer.

If you have any questions, please ask the interviewer. Thank you for providing this sample!

# Thank you for agreeing to provide a blood sample for the PATH Study.



A collaboration between the NIH and FDA

This study is sponsored by the National Institutes of Health (NIH), in partnership with the Food and Drug Administration (FDA).









www.pathstudyinfo.nih.gov

88199.1013.8954030202-RS9-V1





### Who is Hooper Holmes?

- Hooper Holmes is a national provider of in-home blood collection services.
- For the PATH Study, Hooper Holmes health professionals will visit homes to collect blood samples from consenting adults.
- All health professionals are trained and certified to draw blood.

### What Should I Expect?

### Step 1

A Hooper Holmes health professional will call you 1 to 2 days before your scheduled appointment. The health professional will confirm:

- The date of your appointment,
- The time of your appointment, and
- Your address.

#### Step 2

A Hooper Holmes health professional will come to your home on the appointed date and time. The health professional will do the following:

- Show a driver's license and PATH Study identification,
- Collect information about your recent use of tobacco, and
- Complete the blood collection in your home.

#### Step 3

As a thank you for participating in the health professional visit, \$25 will be added to your debit card within 3 business days after sample collection.

# Safe, Easy, and at Your Convenience!

# **Frequently Asked Questions**

#### Why are you collecting blood?

The blood collection is critical to the success of the PATH Study. Researchers will conduct tests on the blood that will help us to understand how tobacco affects the body. We are collecting samples from adults who use tobacco and those who do not.

#### How much blood will you take?

We'll collect six tubes of blood that equal about three tablespoons. The body makes blood daily and replaces this amount of blood within 24 hours.

#### Is it safe?

Yes. All PATH Study health professionals have done more than 150 successful blood collections and have been trained and certified on PATH Study collection procedures. The supplies used for blood collection are completely sterile and are used only once. You can't be infected by any bloodborne disease, such as hepatitis or AIDS, through this blood collection.

#### Will I receive the results of the tests?

No. The results of the tests will be used for research purposes only, so we won't send individual test results to you.

#### Whom do I contact if I have questions about the blood collection?

- Ask the interviewer or health professional any questions you may have about the blood collection or
- Call the PATH Study toll-free number, 1-888-311-1819, weekdays between 9:00 a.m. and 9:00 p.m. Eastern Time.

#### Whom do I contact if I want to change or confirm my appointment?

Call the Hooper Holmes Scheduling Coordinator toll-free number, 1-888-326-1688, weekdays between 9:00 a.m. and 10:00 p.m. Eastern Time and weekends between 10:00 a.m. and 7:00 p.m. Eastern Time.

# **RS10 - Payment Receipt**

### Population Assessment of Tobacco and Health (PATH) Study Adult Payment Receipt

Print Participant's Name:	
` ,	he Food and Drug Administration (FDA) appreciate accept the following payment(s) as a thank you for
Adult Participant	
Payment of \$35 on a debit card will	be made to you for the adult interview.
Payment of \$25 on a debit card will urine sample at an interviewer visit.	• • •
Payment of \$25 on a debit card will a health professional visit.	be made to you for providing a blood sample at
By signing below, you acknowledge receipt of a you participate in an interview or give a sample Remember that participating in all or any part of	± • • •
Participant's Signature:	Interviewer's Signature:
Month Day Year	Month Day Year

Note: Please allow 3 business days for your debit card to be activated. Your card will be active for 36 months. After 2 months, if any money is still on the card, a \$3 fee will be deducted from it each month. You will be charged \$1 for each bank teller cash withdrawal; you will be charged \$1 each time you get cash back from a debit purchase.

Please call our toll-free number, 1-888-311-1819, weekdays between 9:00 am and 9:00 pm Eastern Time, if you have concerns or questions.

1

RS10 V1





Participant's Signature

Day

if you have concerns or questions.

Month

PATH
Population Assessment of Tobacco and Health
A collaboration between the NIH and FDA



### **Payment Receipt**

Participant Name:

Participant Name:	
	nd the Food and Drug Administration (FDA) Study. Please accept the following payment(s)
Youth Participant	
O Payment of \$25 on a debit card wi	ll be made to you for the youth interview.
By signing below, you acknowledge receip Each time you participate in an interview, Remember that participating in all or any	
Participant's Signature	Interviewer's Signature
Month Day Year	Month Day Year
24, 34.	
you get cash back from a debit purchase.  Please call our toll-free number, 1-888-311-1819, wif you have concerns or questions.	veekdays between 9:00 a.m. and 5:30 p.m. Eastern Time,
	38206.0713.8954020204
	PATH
YOUTH	Population Assessment of Tobacco and Health  A collaboration between the NIH and FDA
Payment Receipt	A Johadol alloh between the NIT allo PDA
Tayment Receipt	
Participant Name:	
	nd the Food and Drug Administration (FDA) Study. Please accept the following payment(s)
Youth Participant	
O Payment of \$25 on a debit card wi	If he made to you for the youth interview.
	22 00 1111100 10 1 01 120 1 010 1 11102 1 120 11

Interviewer's Signature

Day

The National Institutes of Health (NIH) and the Food and Drug Administration (FDA) appreciate your participation in the PATH Study. Please accept the following payment(s) as a thank you for participating.

#### **Youth Participant**

O Payment of \$25 on a debit card will be made to you for the youth interview.

By signing below, you acknowledge receipt of a debit card that you will use for this study. Each time you participate in an interview, we will make additional payments to you. Remember that participating in all or any part of the study is fully voluntary.

Participant's Signature	Interviewer's Signature
// Month Day Year	Month Day Year
Month Day Teat	World Day Tear

Note: Please allow 3 business days for your debit card to be activated. Your card will be active for 36 months. After 2 months, if any money is still on the card, a \$3 fee will be deducted from it each month. You will be charged \$1 for each bank teller cash withdrawal; you will be charged \$1 each time you get cash back from a debit purchase.

Please call our toll-free number, 1-888-311-1819, weekdays between 9:00 a.m. and 5:30 p.m. Eastern Time, if you have concerns or questions.

38206.0713.8954020204





# **Payment Receipt**

Participant Name:

The National Institutes of Health (NIH) and the Food and Drug	g Administration (FDA)

appreciate your participation in the PATH Study. Please accept the following payment(s) as a thank you for participating.

### **Youth Participant**

O Payment of \$25 on a debit card will be made to you for the youth interview.

By signing below, you acknowledge receipt of a debit card that you will use for this study. Each time you participate in an interview, we will make additional payments to you. Remember that participating in all or any part of the study is fully voluntary.

Participant's Signature	Interviewer's Signature		
/	/		
Month Day Year	Month Day Year		

Note: Please allow 3 business days for your debit card to be activated. Your card will be active for 36 months. After 2 months, if any money is still on the card, a \$3 fee will be deducted from it each month. You will be charged \$1 for each bank teller cash withdrawal; you will be charged \$1 each time you get cash back from a debit purchase.

Please call our toll-free number, 1-888-311-1819, weekdays between 9:00 a.m. and 5:30 p.m. Eastern Time, if you have concerns or questions.

Note: Please allow 3 business days for your debit card to be activated. Your card will be active for 36 months. After 2 months, if any money is still on the card, a \$3 fee will be deducted from it each month. You will be charged \$1 for each bank teller cash withdrawal; you will be charged \$1 each time you get cash back from a debit purchase. Please call our toll-free number, 1-888-311-1819, weekdays between 9:00 a.m. and 5:30 p.m. Eastern Time,

# PARENT/GUARDIAN



### **Payment Receipt**



# PARENT/GUARDIAN



### **Payment Receipt**

Participant Name:	
	nd the Food and Drug Administration (FDA) Study. Please accept the following payment(s)
Parent/Guardian Participant	
O Payment of \$10 on a debit card wil	l be made to you for the parent interview.
By signing below, you acknowledge receipt Each time you participate in an interview, Remember that participating in all or any p	
Participant's Signature	Interviewer's Signature
	-
/	/
Month Day Year	Month Day Year
Note: Please allow 3 business days for your debit of 36 months. After 2 months, if any money is still of month. You will be charged \$1 for each bank teller you get cash back from a debit purchase.  Please call our toll-free number, 1-888-311-1819, we if you have concerns or questions.	on the card, a \$3 fee will be deducted from it each
	38206.0713.8954020204
PARENT/GUAR Payment Receipt	PATH Population Assessment of Tobacco and Health A collaboration between the NIH and FDA
Participant Name:	
	nd the Food and Drug Administration (FDA) Study. Please accept the following payment(s)
Parent/Guardian Participant	
·	l be made to you for the parent interview.
T ayment of \$10 on a depit card will	a be made to you for the parent interview.
By signing below, you acknowledge receipt Each time you participate in an interview, Remember that participating in all or any p	- · · · · · · · · · · · · · · · · · · ·

Note: Please allow 3 business days for your debit card to be activated. Your card will be active for 36 months. After 2 months, if any money is still on the card, a \$3 fee will be deducted from it each month. You will be charged \$1 for each bank teller cash withdrawal; you will be charged \$1 each time you get cash back from a debit purchase.

Interviewer's Signature

Day

Participant's Signature

Day

Month

Please call our toll-free number, 1-888-311-1819, weekdays between 9:00 a.m. and 5:30 p.m. Eastern Time, if you have concerns or questions.

Participant Name:

The National Institutes of Health (NIH) and the Food and Drug Administration (FDA) appreciate your participation in the PATH Study. Please accept the following payment(s) as a thank you for participating.

#### Parent/Guardian Participant

O Payment of \$10 on a debit card will be made to you for the parent interview.

By signing below, you acknowledge receipt of a debit card that you will use for this study. Each time you participate in an interview, we will make additional payments to you. Remember that participating in all or any part of the study is fully voluntary.

Participant's Signature	Interviewer's Signature	
/	/	
Month Day Year	Month Day Year	

Note: Please allow 3 business days for your debit card to be activated. Your card will be active for 36 months. After 2 months, if any money is still on the card, a \$3 fee will be deducted from it each month. You will be charged \$1 for each bank teller cash withdrawal; you will be charged \$1 each time you get cash back from a debit purchase.

Please call our toll-free number, 1-888-311-1819, weekdays between 9:00 a.m. and 5:30 p.m. Eastern Time, if you have concerns or questions.

38206.0713.8954020204

# PARENT/GUARDIAN

### **Payment Receipt**

Participant Name: _	
The National Institu	tes of Health (NIH) and the Food and Drug Administration (FDA)

appreciate your participation in the PATH Study. Please accept the following payment(s) as a thank you for participating.

### Parent/Guardian Participant

O Payment of \$10 on a debit card will be made to you for the parent interview.

By signing below, you acknowledge receipt of a debit card that you will use for this study. Each time you participate in an interview, we will make additional payments to you. Remember that participating in all or any part of the study is fully voluntary.

Participant's Signature	Interviewer's Signature		
/	/		
Month Day Year	Month Day Year		

Note: Please allow 3 business days for your debit card to be activated. Your card will be active for 36 months. After 2 months, if any money is still on the card, a \$3 fee will be deducted from it each month. You will be charged \$1 for each bank teller cash withdrawal; you will be charged \$1 each time you get cash back from a debit purchase.

Please call our toll-free number, 1-888-311-1819, weekdays between 9:00 a.m. and 5:30 p.m. Eastern Time, if you have concerns or questions.

38206.0713.8954020204 38206.0713.8954020204

### **Information on Substance Abuse Resources**

#### **SAMHSA's Treatment Referral Routing Service**

Website: http://www.samhsa.gov/treatment/natHelpFAQs.aspx

**Telephone:** 1-800-662-HELP (1-800-662-4357)

This treatment and referral system is a confidential, free, 24-hour-a-day, 365-days-a-year information service in English and Spanish for individuals and family members facing substance abuse and mental health issues. The service provides referrals to local treatment facilities, support groups, and community-based organizations. Callers can also order free publications (many are available for download) and other print information on substance abuse and mental health.

#### **Parent Hotline**

**Website:** http://parenthotline.net

**Telephone:** 1-800-840-6537

Parent Hotline has a website dedicated to helping families who are in a crisis. It lists behaviors for parents to be aware of, including drug use, and how to determine if a child is in need of intervention.

Libraries are an excellent source of information about these and other health concerns. Bookstores also often have relevant materials in their "diet and health" sections.

In addition, many websites have information related to these issues. Some are better than others. Knowing if the information on a website comes from sources you can trust is important. Be careful about sharing or exchanging information online, as some websites will not keep information private.

This study is sponsored by the National Institutes of Health (NIH), in partnership with the Food and Drug Administration (FDA).









www.pathstudyinfo.nih.gov



A collaboration between the NIH and FDA

How to Get Help

# In today's visit, you expressed interest in learning about resources for one of these topics:

- Smoking or other tobacco use,
- · Mental health, or
- Substance abuse.

Below is a list of telephone numbers and websites where you can get help and information on these topics. The list is not meant to be complete. You may also wish to first contact your family physician or your private health insurance provider for advice and referral.

# Information on Smoking/Other Tobacco Use Resources

#### Smokefree.gov

Website: www.smokefree.gov

**Telephone:** 1-877-44U-QUIT (1-877-448-7848)

Smokefree.gov is a website created by the National Cancer Institute (NCI). The site offers the following information:

- Step-by-step quit guide,
- Tools to help you quit, and
- Talk to a smoking cessation expert at 1-877-448-7848,
- Topics related to quitting.

#### 1-800-QUIT-NOW

**Telephone:** 1-800-QUIT-NOW (1-800-784-8669)

When you call 1-800-QUIT-NOW, you'll have access to many types of information and services about quitting smoking. They include the following:

- Free support and advice from an experienced counselor,
- Social support and coping strategies to help you deal with cravings,
- A personalized quit plan and selfhelp materials,
- The latest information about medications to help people quit smoking.

#### QuitNet

Website: www.quitnet.com

QuitNet is an online group of smokers and ex-smokers. Support comes from other people who share similar experiences in the effort to quit smoking. This approach is designed to help people help each other quit smoking using forums, chats, emails, and testimonials.

### **Information on Mental Health Resources**

#### **National Hopeline Network**

Website: www.hopeline.com

**Telephone:** 1-800-SUICIDE (1-800-784-2433)

The Hopeline connects people in immediate distress to a crisis center. Calls are answered by certified counselors 24 hours a day, 7 days a week. When the system is fully operational, your call should be routed to a center nearest your home. A trained counselor should answer within two or three rings, or in about 20 to 30 seconds from the moment you dial 1-800-SUICIDE.

#### 1-800-THERAPIST

Website: www.1-800-THERAPIST.com

**Telephone:** 1-800-843-7274

This is a toll-free number, and it's a free referral service. You can talk to a referral resource counselor during normal business hours. You must leave a message and someone will return your call. After an initial telephone evaluation, you can be referred to a full range of clinicians, including a psychiatrist, psychologist, marriage or family therapist, clinical social worker, licensed professional counselor, or nurse.

## National Institute of Mental Health (NIMH) Public Inquiries

Website: www.nimh.nih.gov Telephone: 301-443-4513

The public inquiries line is a toll call and is staffed by trained information specialists Monday through Friday, 8:30 a.m. to 5:00 p.m. (Eastern Time). Information is available on NIMH mental health research programs and on symptoms and treatment for emotional problems. NIMH does not provide referrals to health care providers or counsel people on specific problems. A list of NIMH publications, including several in Spanish, is available on the NIMH website at www.nimh.nih.gov. Single copies of these are free and may be requested by telephone at 301-443-4513, by fax at 301-443-4279, or by writing to NIMH Public Inquiries, 6001 Executive Boulevard, Room 8184 MSC 9663, Bethesda, MD 20892-9663. Also, you can download publications directly from the website.



# **INTERVIEWER**

## **Appointment Reminder**

<b>Just a reminder:</b> I appreciate I look forward to our appointm	, ,	oortant study.
I have you scheduled for the fo	llowing:	
Day/Date	Time	○ a.m. ○ p.m.
Field Interviewer		
We will call you to confirm the a	ppointment.	



# **CONTACT**

PATH Study Information 1-888-311-1819 www.pathstudyinfo.nih.gov

If you have a smartphone, you can scan the QR code to visit the website.



This study is sponsored by the National Institutes of Health (NIH), in partnership with the Food and Drug Administration (FDA).



# **HEALTH PROFESSIONAL**

# **HEALTH PROFESSIONAL**



# **Appointment Reminder**

**Appointment Reminder** 

<b>Just a reminder:</b> I appreciate you taking time for this imposed we'll give you \$25 for providing a blood sample.	ortant study. As a thank you,	Just a reminder: I applied we'll give you \$25 for pro-	,	nis important study. As a thank you,
I have you scheduled for the following:		I have you scheduled for the following:		
Day/Date Time	○ a.m. ○ p.m.	Day/Date	Time	O a.m. O p.m.
The Hooper Holmes health professional will call you to confirm	m the appointment.	The Hooper Holmes healt	h professional will call you to	confirm the appointment.
	Over			Over
	PATH  Population Assessment of Tobacco and Health			PATH Population Assessment of Tobacco and Health
HEALTH PROFESSIONAL	A collaboration between the NIH and FDA	HEALTH PR	<u>OFESSIONAL</u>	A collaboration between the NIH and FD
Appointment Reminder		Appointment Remin	dor	

<b>Just a reminder:</b> I appreciate you taking time for this important study. As a thank you, we'll give you \$25 for providing a blood sample.			
I have you scheduled for	or the following:		
Day/Date	Time	O a.m. O p.m.	

Just a reminder: I appreciate you taking time for this important study. As a thank you, we'll give you \$25 for providing a blood sample. I have you scheduled for the following: Day/Date \_\_\_\_\_ Time \_\_\_\_\_ \_\_\_\_ O a.m. O p.m. The Hooper Holmes health professional will call you to confirm the appointment.



# CONTACT

Hooper Holmes Scheduling Coordinator 1-888-326-1688

PATH Study Information 1-888-311-1819 www.pathstudyinfo.nih.gov

If you have a smartphone, you can scan the QR code to visit the website.

This study is sponsored by the National Institutes of Health (NIH), in partnership with the Food and Drug Administration (FDA).

# CONTACT

**Hooper Holmes** Scheduling Coordinator 1-888-326-1688

PATH Study Information 1-888-311-1819 www.pathstudyinfo.nih.gov

If you have a smartphone, you can scan the QR code to visit the website.



This study is sponsored by the National Institutes of Health (NIH), in partnership with the Food and Drug Administration (FDA).

# CONTACT

**Hooper Holmes** Scheduling Coordinator 1-888-326-1688

PATH Study Information 1-888-311-1819 www.pathstudyinfo.nih.gov

If you have a smartphone, you can scan the QR code to visit the website.

This study is sponsored by the National Institutes of Health (NIH), in partnership with the Food and Drug Administration (FDA).

# CONTACT

**Hooper Holmes Scheduling Coordinator** 1-888-326-1688

PATH Study Information 1-888-311-1819 www.pathstudyinfo.nih.gov

If you have a smartphone, you can scan the QR code to visit the website.



This study is sponsored by the National Institutes of Health (NIH), in partnership with the Food and Drug Administration (FDA).



1820-0000





PATH 1820 000001-py0722ZUX15303nl Westat 1600 Research Boulevard Rockville, MD 20850 United States of America

Dear PATH Study Participant,

We are pleased to present your new PATH Study debit card! You will receive your PATH Study payments on this card.

Here's some information on the debit card, which is a MasterCard® card issued by Payoneer.

o Please allow 3 business days for your card to be activated. Your card will be valid for 36 months. After 2 months, if any money is still on the card, a \$3 fee will be deducted from it each month.



- Use your card for purchases anywhere on/offline that Debit MasterCard® is accepted.
- If you are asked, you may select "credit" at the register and sign for your purchase.
- If you would like to use a personal identification number (PIN), for debit features such as cash back for purchases, you may call the toll-free number located on the back of the card and follow the prompts to set a PIN.
- If you are asked for an address or zip code when making a purchase, please use the following address: 1600 Research Boulevard, Rockville, MD 20850.
- For gas purchases, give your card to the cashier; the card cannot be used to pay-at-the-pump.
- Your card cannot be used to access cash at an ATM.
- When making a purchase for an amount greater than your available balance, instruct the merchant to charge an amount equal to your available balance and then pay the remainder using another form of payment.
- o Keep your card, even if the balance is \$0. Future payments for your participation in the PATH Study will be transferred to this card.

If you have any questions about use of the card, including your balance or a lost/stolen card, please contact PATH Study support toll-free at (888) 311-1819. (This number is also printed on the front of your card.)

Sincerely,

The PATH Study Team

#### Fee Schedule

Description	Fee		
Purchase Transaction	Free		
Bank Teller Cash Withdrawal / Cash Back with PIN Purchase	\$1.00		
ATM Transaction (Note: Your card cannot be used to withdraw cash at an ATM)	N/A		
Card Replacement	Free		
Live Agent Customer Service	Free		
Monthly Maintenance Fee *	\$3.00		
Foreign Transaction Processing	Up to 5%		
* After 2 months, if any money is still on the card, this fee will be deducted from it each month.			

Use of this card constitutes agreement and acceptance of the Cardholder Agreement and Terms and Conditions. A copy of the Terms and Conditions is available upon request.

The Payoneer Prepaid MasterCard is issued by First Covenant Bank, member FDIC, pursuant to a license by MasterCard International Incorporated. Payoneer is a registered MSP of First Covenant Bank. MasterCard is a registered trademark of MasterCard International Incorporated.

A copy of Payoneer's Privacy Policy for cardholders is available upon request.

paymc-FCB-Westat